

Getting a U-Visa

Immigration help for victims of crime

IMPORTANT INFORMATION

The information contained in this U-Visa Manual is specifically for individuals in immigration detention in Northern California who are representing themselves in filing their U-Visa applications. This Manual is intended as an informative and practical resource for *pro se* applicants (those without lawyers), and is not a substitute for legal advice from an experienced lawyer. Immigration law is complex and ever-changing and for these reasons, it is always best, if possible, to get advice on a particular case from a lawyer or advocate familiar with the U-Visa.

About this guide

This guide was prepared by the Immigrants' Rights Clinic of Stanford Law School on behalf of Centro Legal de la Raza in Oakland, California. We do not work for nor are we funded by the Department of Homeland Security (ICE, USCIS, CBP).

Last updated: March 2012

3 Introduction



| Introd | luction | 4 |
|----------|---|----|
| Checklis | t | 6 |
| Part I: | Can I get a U-Visa? | 7 |
| Require | ment 1: Were you the victim of a crime that happened in the U.S.? | 8 |
| Require | ment 2: Did you help law enforcement? | 10 |
| Require | ment 3: Were you hurt because of the crime? | 12 |
| Require | ment 4: Can you stay in the U.S. even if the U.S. has a reason for deporting you? | 14 |
| Part II | : How do I apply for a U-Visa? | 16 |
| Step 1: | Obtain a Supp-B | 17 |
| Step 2: | Complete the U-Visa Application, Form I-918 | 20 |
| Step 3: | Complete the "Waiver" Application, Form I-192 | 26 |
| Step 4: | Write your Personal Statement | 30 |
| Step 5: | Try to Obtain Additional Documents to Support your Case | 34 |
| Step 6: | Put your Application and Supporting Documents Together | 38 |
| Step 7. | Mail your Application to the Government | 41 |



If you have been a victim of crime in the United States and are looking for immigration help, this Manual is for you. Part 1 of this Manual helps you decide whether you meet the basic requirements to get a U-Visa. Part II explains how to apply for a U-Visa. This Manual is written for people in immigration detention in Northern California, but people outside detention may also find it useful.

What is a U-Visa, and how can it help me?

A U-Visa lets victims of crimes who meet certain requirements stay in the United States. A U-Visa provides the following benefits:

- You can legally live in the United States for four years. After three years of having a U-Visa you can apply for a green card to stay in the U.S. permanently. (And if you get a green card, you can eventually apply to become a U.S. citizen).
- With a U-Visa you can get permission to work in the United States.
- Some of your family members might also be able to get a U-Visa.
- With a U-Visa you might be eligible for certain public benefits in some states like California and New York.

How do I apply?

To apply for a U-Visa, you need to fill out certain forms and put together papers that support what you say on the forms. You then will send these documents to U.S. Citizenship and Immigration Services ("the government"). The government will decide whether you should receive a U-Visa. You do not need to go to court or an interview. You do not need a lawyer. However, when possible, it is better to apply with the help of a lawyer or victim advocate. The government will make its decision based entirely on the forms and papers that you send.

How long will it take the government to decide whether I get a U-Visa?

Processing times vary. The government is currently taking about 6-9 months to approve or deny a U application. This time may change depending on the number of applications people send in. Also, it can take longer if the government requests more information partway through the process. If you are in immigration court, you can usually ask the judge to postpone your case in order to see if the U application is approved.

What type of person can apply for a U-Visa?

If you do not have immigration papers, you can apply for a U-Visa. You also can apply for a U-Visa if you stayed after your papers expired. If you have a green card, you should ask a lawyer whether you can apply for a U-Visa.

You can apply for a U-Visa when you are outside the United States, so you may want to keep this option in mind if you have to leave the country.

Almost no matter what you have done in the past, you can still apply for a U-Visa. People who have committed crimes or been deported in the past can still apply.

How much does the U-Visa cost?

The U-Visa is free. You do not have to pay to apply. However, most people have to send in an additional form called a waiver, and there is a fee for the waiver. People who cannot afford the fee can ask to apply for the waiver for free. See pages 14-15 of this Manual for more information.

If my U application is approved, can I travel abroad and re-enter the U.S.?

If you travel abroad after your U application is approved, you must obtain the actual U-Visa stamp in your passport from the U.S. Embassy or Consulate abroad before you can re-enter the U.S.

WARNING: <u>before</u> traveling abroad, you should contact a lawyer to discuss whether you might have difficulties obtaining the U-Visa stamp based on any criminal convictions/offenses or immigration violations in your record.

Is there anything I should do because I am in immigration detention?

There is an Immigration and Customs Enforcement (ICE) hotline for detainees who believe they may be U.S. citizens or victims of a crime. If you are in immigration detention, be sure to tell the ICE officials at your facility that you are applying for a U-Visa and be sure to call the ICE hotline to let them know that you are applying for a U-Visa. The ICE hotline phone number is (855) 448-6903.

If I get a U-Visa, can my family get papers too?

Sometimes. If you get a U-Visa, you can get papers for some of your family members. But, you have to apply for them to get papers. If you want to apply for your family, you will need to fill out Form I-918 Supplement A. It does not matter if your family members are in the United States or if they are here legally.

This Manual does not provide instructions for applying for family members. However, if you decide to apply for them, you can do so now or you can apply after you get your own U-Visa and are released from detention. Below is a list of people who are also eligible to receive U-Visas if the government approves your U-Visa application and you apply for them:

If you are under 21:

- your parents
- your legally married spouse*
- your children (if they are unmarried and under 21)
- your unmarried brothers and sisters under 18

If you are 21 or over:

- your legally married spouse*
- your children

^{*} NOTE: you must be married legally (or common law in some states) at the time you submit your U-Visa application for your spouse to qualify for a U-Visa based on your application.

The following U-Visa Checklist provides an overview of the U-Visa process. Parts I and II of this Manual will explain each item in detail. As you read this Manual, refer back to this Checklist to see where you are in the process.

| | U-Visa Checklist | |
|---|--|--|
| Legal requirements: You must meet all of these conditions to apply: Crime requirement Have you been the victim of a crime that occurred in the United States? Helpfulness requirement Have you been helpful to the police or law enforcement? Harm requirement Have you been hurt, either physically or mentally, because of the crime? | Documents you need: You must send the government all of these documents: Form I-918 Supplement B (also known as Supp-B) The form that shows that you helped law enforcement Form I-918 The main form for a U-Visa application Personal statement The story in your own words of what happened to you | Other: These documents are helpful, but not necessary: Police and court records Which prove you were the victim of a crime Letters from friends & family Which talk about the crime and the harm you suffered Letters from doctors & mental health professionals Which help prove you were harmed by the crime |
| | Waiver form: If you have committed either immigration or criminal violations, you need to ask the government permission to stay in the U.S. Cover letter A letter that you send along with your application Identity documents Documents that show who you are, like passports and birth certificates | |



I: Can I get a U-Visa?

To get a U-Visa, you must meet the following *three* requirements:



1. Crime Requirement you must have been the victim of a crime in the United States



2. Helpfulness Requirement you must have helped police and/or prosecutors



3. Harm Requirement
the crime must have hurt
you physically or mentally

Let's get started!

Requirement 1: Were you the victim of a crime that happened in the U.S.?

Were you the victim of a crime?

To be eligible for a U-Visa, you must have been the victim of one of the crimes listed below. It does not matter whether the person who hurt you was convicted or even arrested for the crime. It also does not matter whether the person who hurt you had immigration papers.

Different laws sometimes use different names to describe the same crime. As long as the crime is the same as one on the list, it does not matter if the police where you live call it something different. You can still apply for a U-Visa.

Also, as discussed on page 5 of this Manual, if you are in immigration detention and were a victim of a crime, tell the ICE agents at your facility that you are considering applying for a U-Visa and call the ICE hotline at (855) 448-6903.

Did the crime happen in the U.S.?

You can apply for a U-Visa only if the crime happened in the United States.

Have you suffered from a crime?

- Domestic abuse
 (your family member or partner beat or harassed you)
- Felonious assault

 (examples: shooting,
 stabbing, mugging, or home
 invasion when you are home)
- Involuntary servitude (being forced to do work you do not want to do)
- Peonage
 (being forced to do work you do not want to do to pay off a debt)

- Rape
- Sexual assault
- Abusive sexual contact
- Forced Prostitution
- Sexual exploitation
- Female genital mutilation
- Incest
- Kidnapping
- Abduction
- Being held hostage
- Slave trade

- Unlawful criminal restraint
- False imprisonment
- Manslaughter
- Murder
- Torture
- Trafficking
- Blackmail
- Extortion
- Obstruction of justice
- Witness tampering
- Perjury

Or an attempt or conspiracy to commit any of these crimes

Examples

- 1- Omar was stabbed in the neck. The man who stabbed him was convicted of felonious assault. Omar may be eligible for a U-Visa because felonious assault is on the list of crimes.
- 2- When Monica asked her boyfriend where he had gone the night before, her boyfriend kicked her and threw her down a flight of stairs. The boyfriend was arrested for domestic violence, but he never was convicted or taken to court. Monica may be eligible for a U-Visa because domestic violence is on the list of crimes.
- 3- One of Krupal's neighbors was jealous of him. As Krupal came home from work one day, he saw the neighbor throw a rock through the window of his empty house. The neighbor was convicted of vandalism. Krupal is <u>not</u> eligible for a U-Visa because vandalism is not on the list of crimes.
- 4- Esteban entered the United States five years ago. Seven years ago, he was kidnapped and held hostage in Colombia before his family paid to ransom him. Esteban has not been the victim of a crime since that time. Esteban is not eligible for a U-Visa. He was the victim of kidnapping, which is on the list, but no part of the crime happened in the United States.
- 5- Angela's boyfriend started abusing her when they lived in Guatemala. Five years ago, both of them entered the United States. The boyfriend continued to abuse Angela until an American policeman finally arrested him last month. Angela may be eligible for a U-Visa. She was the victim of domestic violence, which is on the list, and part of this crime happened in the United States.
- 6- Sven works at a convenience store in Los Angeles. A co-worker there blackmailed Sven into giving him money. Sven may be eligible for a U-Visa. He was the victim of blackmail, which is on the list, and this crime happened in the United States.

Questions

1. "I was the victim of robbery. Can I get a U-Visa?"

Maybe. Robbery is sometimes a felonious assault, which is one of the crimes on the list. If you were hurt, or if the robber had a weapon, your chances of getting a U-Visa are even better.

2. "Someone in my family was murdered in this country. Can I get a U-Visa because he was murdered here?"

Maybe. If someone in your close family was the victim of a crime on the list, you should talk to a lawyer to see if you can get a U-Visa.

3. "Someone tried to hurt me, but my friend stopped him before I got hurt. Can I still get a U-Visa?"


Yes. You may be eligible for a U-Visa as the victim of an *attempt*—this is when someone *tries* to hurt you.

4. "My spouse used to hit me and beat me up all the time. It was just part of our relationship, and I got used to it after a while. Is that really a crime?"

Yes. It is domestic violence, and you can apply for a U-Visa.

Requirement 2: Did you help law enforcement?

To be eligible for a U-Visa, you must have helped law enforcement. There are many ways of doing this. The box below shows you some of them. Even if you only helped law enforcement in one way—for example, calling 911—you may still apply for a U-Visa.



Type of Law Enforcement Help

- Did you call the police?
- Did you tell the police about what happened?
- Did you answer their questions?
- Did you let them take pictures?

- Did you help the police find who did the crime?
- Did you talk to a prosecutor?
- Did you testify in court?

If you answered yes to <u>any</u> of these, you helped law enforcement. To get a U-Visa, law enforcement must agree that you were helpful. For more information see pages 17-19 of this Manual.

Examples

- 1- Jon was assaulted by someone who broke into his apartment. He called 911 and met the police when they arrived. Jon told the police the attacker was wearing a red hat. Later, he helped identify the attacker from a group of suspects and testified at his trial. Jon may be eligible for a U-Visa because he helped law enforcement.
- 2- Rosa was assaulted by someone who broke into her apartment. She called 911. When the police came, Rosa was afraid that her husband would hurt her if she told the truth, so she told the police everything was okay. So when the police asked her why she would not say what happened, she did not say anything. Rosa might be eligible for a U-Visa (she helped law enforcement by calling 911). Rosa should talk to a lawyer to see if there is anything else she did that helped law enforcement.
- 3- Carmen was attacked in the street. She called 911. The police came. She told them she did not see her attacker, but he ran down Market Street. The police never found the attacker. Carmen may be eligible for a U-Visa because she helped law enforcement. It does not matter whether the police never found or convicted the attacker.

Questions

1. "I was the victim of a violent crime, and then I was the victim of vandalism. I did not help the police investigate the violent crime, but I gave them a lot of information about the vandalism. Can I get a U-Visa?"

No. You cannot get a U-Visa by helping law enforcement with a crime that is not on the list of violent crimes under Requirement 1.

2. "Someone assaulted me several years ago, but I never told the police. Can I do something now to help them, and would it make me eligible for a U-Visa?"

Maybe. You can help police at any time. But it is easier to get a U-Visa if you helped shortly after the crime happened.

3. "Someone hurt me. I did not talk to the police because he told me he would kill me. Can I get a U-Visa?"

Maybe. If you did not help the police but had a good reason not to, you should talk to a lawyer.


4. "How do I prove I helped law enforcement?"

There is a form that law enforcement must sign, which proves that you helped them. This is the *Supp-B*. We will talk more about it in Part II.

Requirement 3: Were you hurt?

To qualify you for the U-Visa, you must have been hurt. You need to have suffered <u>either</u> physical or mental harm or both.

Sexual abuse will almost always make a person eligible for a U-Visa, because it causes both physical and mental harm. It does not matter whether you were hurt by a single act, or by many acts over time, such as domestic violence.



Injuries

- Did you have pain?
- Are you still injured or in pain?
- If you were already sick, did the crime make it worse?
- Did it affect how you look?
- Did you have to miss work?
- Did you have to go to the doctor?

- Did you have to take medicine?
- Were you anxious or depressed?
- Did you have to see a therapist?
- Did you feel sad?
- Did you have trouble eating or sleeping?

If you answered yes to <u>any</u> of these questions, you may have been hurt.

Examples

- 1- Tariq was beaten up in a parking lot by a group of men. He was cut and bruised, and a tooth was knocked out. He was taken in an ambulance to the hospital, where his wounds were stitched up. **Tariq may be eliqible for a U-Visa because he was hurt.**
- 2- Julio was robbed at knife-point on the street. The robber stole his cellphone and spat in his face. He was not physically injured, but was very upset, and is now terrified to go outside by himself at night. He started seeing a therapist after the robbery. Julio may be eligible for a U-Visa because he was hurt.
- 3- Alejandra was sexually assaulted by her boyfriend. After the assault, she felt anxious and ashamed, and often had flashbacks. She spoke to her doctor, who told her that she was suffering from rape trauma syndrome. Alejandra may be eligible for a U-Visa because she was hurt.
- 4- Mario and Tamara are married. They came to the U.S. two years ago. One year ago, Tamara had an affair with a co-worker, and Mario found out. He was furious. From then on, he constantly shouted and swore at her. He ordered her never to leave the house. When she disobeyed him, he would slap her and push her to the floor. Afterwards, he would apologize for hurting her, and promise to stop. But it kept happening. Over time, Tamara became anxious and depressed. She often cried, and sometimes felt like she couldn't get out of bed. She was very frightened of Mario, and wanted to escape, but didn't see how. Eventually, she told Mario she was going to leave him. Mario slapped her across the face, and screamed that he would kill her. Tamara locked herself in the bathroom and called the police. They came and arrested Mario. **Tamara may by** eligible for a U-Visa because she was hurt over time.
- 5- Amihan was 18 and lived with her parents. Her father did not like the way she dressed or the boys she went out with. He often screamed at her, and said that he wished she had not been born. Sometimes he would hit her with his fists or a leather belt. Amihan wanted to leave home, but she had nowhere to go. She felt lonely and frightened. She spoke to her doctor, who treated her bruises and gave her some antidepressant

medicine. One day, after her father slapped her on the face, she called the police. **Amihan may be eligible for a U-Visa because she was hurt over time.**

Questions

1. "I was hurt, but I did not speak to a doctor or a therapist. Can I still apply for a U-Visa?"

Yes. You do not have to seek treatment to be eligible for a U-Visa. If you have not gotten treatment, there are other ways to show that you were hurt. We will talk about them in Part II, when we explain how to apply for the U-Visa.

2. "My boyfriend abused me, but most of the abuse happened in Mexico. Can I still apply for a U-Visa?"

Yes. You can still apply for the U-Visa, as long as at least one incident of abuse took place in the U.S., and you were helpful to the police.

3. "I was hurt, but I recovered, and I am fine now. Can I still apply for a U-Visa?"

Yes. You don't need to still be hurt to apply for a U-Visa. You can apply for a U-Visa if you were hurt in the past.

Requirement 4: Asking the government to forgive any reason it might have for deporting you

Many people have done things (such as committing a crime or entering the U.S. illegally) that make it difficult for them to get permission from the government to stay in the U.S. The good news is that the U-Visa is different from most other visas because the government will forgive almost anything you have done in the past as long as you ask. The process of asking the government for forgiveness is called a "waiver." When you ask for a waiver, you list all of the things you want the government to forgive.

Most U-Visa applicants apply for a waiver, and the government is usually generous in granting these waivers. If you are in detention, you need to ask for forgiveness of crimes and/or immigration violations you committed.

WARNING: if you have multiple criminal offenses, you should try to find a lawyer to assist you with your U-Visa application. Although it is possible to obtain a U-Visa, a lawyer can help you because your application is more difficult.

What do I need a waiver for?

There are many possible reasons why you might need a waiver. The box below provides a list of some of the acts that require a waiver.

The government is generous in granting these waivers, so you should be completely honest about all the reasons why you need a waiver. If you do not know if you need a waiver, it is best to apply for a waiver anyway.

Do you have any of these things on your record?

You need a waiver if you have broken immigration laws:

- coming to the U.S. without papers or with someone else's papers
- returning to the country after you were deported
- saying that you were a U.S. citizen if you are not
- not showing up to immigration court for a hearing

You need a waiver if you have committed almost <u>any</u> crime, including:

- any drug offense
- theft or fraud
- crimes involving violence
- helping a non-citizen enter the country illegally
- prostitution

You also need a waiver if:

- you have a serious infectious disease (except HIV)
- you are addicted to drugs
- you have certain physical or mental disorders
- you practice polygamy
- you voted illegally

If you answered yes, you need a waiver even if you were not convicted or arrested.

Is there a cost?

The waiver costs hundreds of dollars but most people in detention can apply for free. If you cannot afford a waiver (because, for example, you do not have a job or any other income) you can ask the government to process your waiver application for free. We will explain how to do this in Part II.

How does the government decide if I can get a waiver?

The government will balance good things that you have done in this country against the bad things that you have done. Good things include helping law enforcement, taking care of your family and working hard. Bad things include crimes and immigration violations. You will not need to go to court or speak with a government official to get a waiver. The government will decide whether to give you a waiver when it looks at your U-Visa application.

WARNING: if you do not tell the government the truth about all of the reasons why you need a waiver, you might face serious problems later, especially if you travel outside the U.S. and try to return.

Examples

- 1- Yoon Sun was deported but after leaving the U.S. she hired coyotes to help her reenter the U.S. illegally. Yoon Sun needs to apply for a waiver because she re-entered the U.S. illegally after being deported.
- 2-Miguel has never committed a crime in his life. His mother brought him to the United States when he was six months old. Miguel needs to apply for a waiver because he entered illegally. It does not matter that he was only a baby.
- 3- When Mohammed entered the U.S., immigration officers asked him about his immigration status. He told immigration that he was a U.S. citizen, even though he is not. Mohammed needs to apply for a waiver because he made a false claim to being a U.S. citizen.
- 4- Andrea has a conviction on her record, but she cannot remember exactly what it was. She does not know for sure whether it is a type of conviction that requires a waiver. Andrea should apply for a waiver.

Questions

1. "I have many criminal convictions and immigration violations. Do I need to fill out a separate form for each reason?"

No. You can list all of the reasons on the same form.

2. "I have been deported twice before. The judge told me I could never come to the U.S. again. Can I still apply for a U-Visa?"

Yes. No matter if you have been deported in the past, you can apply for a U-Visa. But you will need a waiver.

3. "What are my chances of getting a waiver?"

The government is generous when it grants waivers to U-Visa applicants. Even if you have committed many crimes, you can apply. But, you should include in your application all of the reasons why you think the government should forgive you (for example, because of your family ties and community involvement). See Part II of this Manual for more information on how to apply.

4. "How can I get a full list of every possible reason why I might need a waiver?"

We have included some blank forms in this guide. One of them is called I-918. At Part 3 of the I-918 Form is a long list of questions. If you answer any of them "Yes," you may need a waiver.

If you have any doubt at all about whether you need a waiver, you should ask for it. To make sure that you get the waiver you need, you should write down every reason that you think may apply to you.

5. "Am I less likely to get a U-Visa if I need a waiver?"

No. Most U-Visa applicants apply for a waiver, and the government is usually generous in granting these waivers. as long as you are truthful. However, if you committed a violent crime or have multiple criminal offenses, you should work with a lawyer or advocate familiar with U-Visas because without help, it will be harder to get a U-Visa.



II: How do you apply for a U-Visa?

To apply for a U-Visa you must complete several steps. This section explains in detail how to complete each step. Below is a checklist of the seven steps you must complete before you submit your application.

Seven-Step Checklist in Applying for a U-Visa: 1) Obtain a Supp-B from law enforcement saying that you were helpful. 2) Complete the U-Visa Application, Form I-918. 3) Complete the Waiver Application, Form I-192. 4) Write your Personal Statement. 5) Try to obtain additional documents to support your case. 6) Put your application and supporting documents together. 7) Mail your application to the government.

Applying for a U-Visa takes time and energy. You can make it simpler by planning your time and keeping things organized. You should also try to get help from a family member or friend outside of the detention center who can help you obtain documents, reach out to people, make copies, and put the application together.

Step One: Get your Supp-B

As explained in Part I, to qualify for a U-Visa you must show that you helped law enforcement. The way to show that you helped is to have a police officer or a prosecutor sign a government-issued form saying that you helped them. The prosecutor in your case might have been called the District Attorney, Assistant District Attorney or City Attorney, for example. The name of the form is *Form I-918 Supplement B*. In this guide, we will call it the *Supp-B*. It is important to know who to ask for the Supp-B, and what to ask for.

Remember, the Supp-B is required and without it you will not get a U-Visa. Below is a checklist of steps you must take to get a Supp-B:

| Supp-B Checklist: |
|--|
| Figure out who to ask for the Supp-B |
| Complete Part I of the Supp-B form |
| Draft a Cover Letter |
| Send your Cover Letter with the Supp-B form to the police and/or prosecutor |
| Wait to receive your signed Supp-B Form from the police and/or prosecutor |
| Once you receive your signed Supp-B ask for a bond hearing (if you are in detention) so that you can try |
| to get released from detention while you file your U-Visa application. |
| |

First: Figure out who to ask for the Supp-B

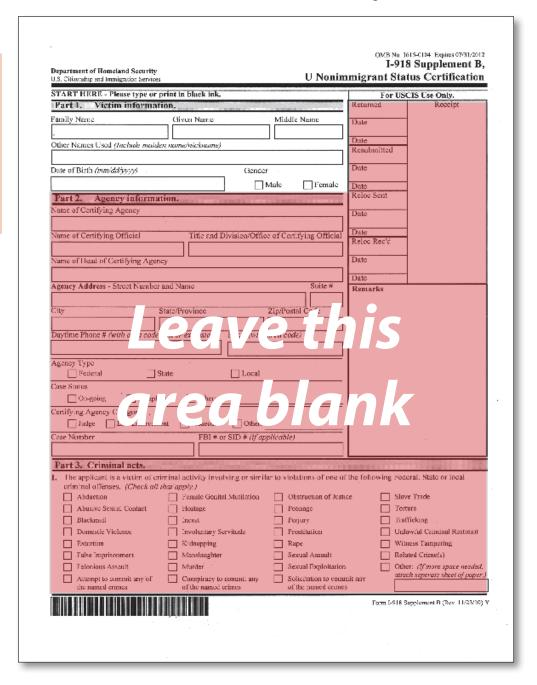
As the victim of a crime, did you contact the police? If so, this same police department is where you will ask for the Supp-B. You or someone helping you should call the police department and ask for the name and contact information for the person who signs the Form I-918 Supplement B for U-Visa applications. If you are unable to get the name of the person in the police department who signs Supp-Bs, address your letter to the Chief of Police. If the police department cannot help you, try calling the Victim/Witness division of the District Attorney's office, and ask them who you should contact for the U-Visa Certification (the Supp-B).

If the police filed charges in court against the person who harmed you, the prosecutor may have gotten involved in the case. If the person who harmed you was ultimately convicted in court you can also try asking the prosecutor for a Supp-B.

Second: Fill out Part 1 of the Supp-B Form.

At Appendix 1, we have included a blank Supp-B form. You should complete Part 1 of this form and send it to the police and/or prosecutor to fill out the rest of the form. This form is also available at www.uscis.gov.

In Part 1, fill out your name, sex, and date of birth. If you have two family names, write them both. If you have ever used other names—like a maiden name—write them in full under **Other Names Used.**



Third: Cover letter

It will help the police department to send in a cover letter with your Supp-B form. We have included a cover letter for you at Appendix 2. It has space for you to fill out your details and describe the crime you suffered to help the police fill out the Supp-B.

In the top right of the letter, you should write your address (if you have someone helping you obtain documents you can provide that person's address). If you are in detention, you should do everything possible to find a "safe" address for documents to be sent to you. Otherwise, documents will likely get lost. If you are unable to find a "safe" address, write "ICE Custody", and then the address of your detention facility.

In this section, fill out your name and date of birth, and the details of the crime. Then briefly say how you cooperated: for example, "I called 911 and gave a statement," or "I let the police photograph my injuries."

Under "Sincerely," sign the letter.

My address: To whom it may concern: Re: Supp-B for U-Visa application I was the victim of a crime which your department investigated. I am applying for a U-Visa pro se. Please find below the details of my case. My full name: My date of birth: The crime of which I was the victim: Where the crime took place: When the crime took place: How I was helpful to police: I respectfully ask you to complete and sign the copy of Form I-918 Supplement B that I have attached. If you are not the appropriate person to complete the attached form, please accept my apologies and pass the form to the certifying official. Thank you very much for your time and effort. Please do not he sitate to contact me by mail if you need more information as you consider my request. Sincerely,

Fourth: Send in your Supp-B

It is now time to send in your Supp-B. Put your Cover Letter and your Supp-B in a single envelope. Mail it to the police officer or prosecutor who is in charge of certifying Supp-Bs. If you have someone helping you outside your detention facility, make sure that you put that person's address on the back of the envelope (as the return address). That way, if you move detention facilities, the Supp-B will not get lost.

Fifth: Wait to receive the signed Supp-B Form from the police or prosecutor

You cannot apply for a U-Visa until the police department or prosecutor return the signed Supp-B Form back to you. Sometimes this can take several weeks or even months. As we explain later, you will include the signed Supp-B with your U-Visa application. Note that the Supp-B is only valid for six months so you should plan to submit your U-Visa application within six months of receiving the Supp-B from the police or prosecutor.

REMEMBER, there is no guarantee to get a Supp-B. It is up to the police or prosecutor to decide whether to sign your Supp-B. Seek help from a lawyer if you believe they made a mistake in not signing your Supp-B.

Sixth: Once you receive your signed Supp-B ask for a bond hearing

Not only is the signed Supp-B a very important first step in getting your U-Visa, but with a signed Supp-B you might also be eligible for bond. Once you have a signed Supp-B ask for a bond hearing and let your judge know that you are applying for a U-Visa.

Step 2: Fill out the main form

To get a U-Visa, you need to complete and sign Form I-918. We have included a blank I-918 form at Appendix 3. You can also download the form on the internet by going to www.uscis.gov. Form I-918 is the main form for the U-Visa application. The form is 8 pages long and is divided into six sections: we'll explain how to fill out each one.

First fill out your name. If you have two family names—like "Fernandez Gonzalez"—write both under Family Name (last name). For your Given Name give your full first name, do not use "nicknames." If you have used any other names—for example, a maiden name or a nickname—write them in Other Names Used.

If you are in detention: Under Home Address, write "ICE Custody," and then write the name of the jail in brackets.

If you have someone helping you with your U application and you want your mail to go to that person, then under **Safe Mailing Address**, write their address, city, state and ZIP code. Under **C/O** (in care of), write the name of the person helping you. If you are in detention you should do everything possible to find a "safe" address, otherwise mail sent to you will likely get lost.

Under A #, write your *alien number*. If you do not know your alien number, write "Unknown." Your *alien number* is a number which the government uses to identify you. If the government is trying to deport you, it will have sent you a *Notice to Appear*. This document has your alien number printed on it.

Under **Social Security** #, if you have a *valid* social security number (obtained from the Social Security Administration), write it here if you know it. If not, write "None." If you have used a fake social security number or someone else's social security number, put "None."

The government only recognizes *legal marriage* and *legal divorce*. And if you are legally married, but separated from your spouse, you should still check **Married** unless you are legally divorced.

Use eight numbers to show your **Date of Birth** (for example, May 1, 1978 should be written 05/01/1978). Give the name of the **Country** where you were born. Include the city, state, or province and country.

Under County of Citizenship, write the country where you are a citizen. Fill out Passport #, Place of Issuance, and Date of Issue using details from your passport. If you do not have a passport, write "None." If you have a passport but are in detention and do not have it with you, write "Passport not with me."

- You must complete all forms in English.
- Use black ink. DO NOT use a pencil.
- **TIP**: If your handwriting is not easy to read USE CAPITAL LETTERS.
- **TIP**: For questions where you must check a box, write an "X" in the box.

| START HERE - Plea | ne type or print in black ink. For USCIS Use Only. |
|---------------------------|--|
| Part 1. Informa | ation about you. (Person filing this position as a shring) Date Date |
| Pamily Name | Given Nume: Middle Name |
| | Date Rearbrined |
| Other Names Use (Incl | lude maiden mante/nickmante) |
| Home Address - Street | t Number and Name Apt. 6 |
| Home Address - Sires | Reloc Sent |
| City | State/Province Zip/Postal Code |
| | Date Reloc Rodd |
| Safe Mailing Address | (if other than above) - Street Number and Name Apt. 9 |
| | Due |
| C/O (in care of): | U.S. Embary/Consulate: |
| City | State/Province Zip/Postal Code Validity Dawk Code |
| -1.5 | Prus -this |
| Home Telephone # | Safe Daytime Phone # E-Mail Address . Remarks 6 / LL0010 |
| with area code) | (minutes state) (glavina) |
| A.# (if any) | U.S. Social Security # (r/any) Gender blank |
| 19 ays | Male Female Conditional Approval |
| Marital Status | Starp # Date |
| Single M | larried Divorced Widowed Action Block |
| Date of Birth (row/shill) | 999) Country of Birth |
| | Proved the |
| Country of Citizenship | Passport # |
| Place of Issuance | Date of Issue (invidid/yyyy) |
| | To Be Completed by |
| Place of Last Entry | Dute of Last Entry (modskil/yyyy) Attenney or Representative, if any. Fill in box if G-28 is strached to |
| -94 # (Arrival/Departs | represent the applicant. We Document) Current Immigration Status ATTY State License # |
| -24 a l'avrience/dheur | we Docoment) Current Intrigration Status ATTY State License # |

Under Place and Date of Last Entry, write where and when you last entered the United States. It does not matter if the entry was legal or illegal. Only including the month and year is fine. If you are unsure, include your best estimate.

If you entered legally, an immigration officer may have stapled a piece of paper known as the I-94 form into your passport. It has a number on it. If you still have this form, write the number under I-94 #. If you do not have it, or if you entered illegally, write "N/A."

Under Current Immigration Status, write "U Visa Applicant."

Part 2 of the form is where you tell the government that you meet all of the requirements for the U-Visa. You must answer all of the questions.

| Part 2. Additional information. | | | |
|--|---|------------------------|---|
| laims that you are a victim of criminal acti lso attach a personal numritive statement de | headions and supporting documentation. Attach vity listed in the lumiligation and Nationality Ac- scribing the criminal activity of which you were sember(s) subsequent to your (the principal petiti- suitted with the new Form 1-918. | the victim. If you are | (15)(U). You must only petitioning for |
| | Write your name and Alien Registration Numbers to your answer. Include the Part and letter or Z). | | |
| heck either "Yes" or "No" as appropri | ate to each of the following questions. | | |
| , I am a victim of criminal activity listed i | n the INA at section 101(a)(15)(1/). | Yes | □ No |
| I have suffered substantial physical or m criminal activity. | ental abuse as a result of having been a victim of | this Yes | □ No |
| . I possess information concerning the cri- | minal activity of which I was a victim. | Yes | □ No · |
| I am submitting a certification from a ce B, U Nonimmigrant Status Certification | ntifying official on Form 1-918 Supplement | Yes | □ No |
| The crime of which I am a victim occurs country and military installations) or vio | | Yes | □ No |
| i am under the age of 16 years. | | Yes | □ No |
| . I want an Employment Authorization De | cument. | Yes | □No |
| . Have you ever been in immigration proc | cedings? | Yes | No |
| If "Yes," what type of proceedings? (C Removal Date (remover) (remover) | Date Deportation Date Recis | | Indicial Date (ma/dd/(539) |
| List each date, place of entry and status this petition. | ander which you entered the United States during | the five years precedi | ng the filing of |
| Date of Entry (wwwidd/gyyy) | Place of Entry | Status at I | Entry |
| | | | |

Question 9: Make a list of all the times you have entered the United States over the past five years. It does not matter if you entered the country legally or illegally. If you cannot remember the exact dates, provide your best estimate.

Make sure that you include the date you last entered the country. This should be the same as the date you wrote under **Date of Last Entry** on page 1 of the form.

Under **Place of Entry**, write the location (city/town) where you entered into the U.S.

Under **Status at Entry**, if you came into the country illegally, write "Entry without inspection." If you came into the country legally, write the name of the visa you came on—for example, "Tourist," "Student," or "Worker."

Questions 1, 2, 3, 4 and 5 ask you whether you meet the requirements for a U-Visa. If, after reading this Manual, you think you are eligible to get a U-Visa, check Yes next to all of them. If you think the answer to one of these questions is No, read Part I of this Manual again to make sure you are eligible to apply for a U-Visa.

Question 7: check **Yes**. By checking Yes, you will automatically get employment authorization if immigration approves your U-Visa application. You will not have to apply for it separately.

Question 8: If you are in immigration detention and if the government is trying to deport you, or if the government has ever tried to deport you, check Yes. You should check Yes if you have any prior orders of removal against you and/or if you are appealing a prior order of removal. You should contact a lawyer to help you if you have a prior order against you and the government is trying to reinstate it. If the government has never tried to deport you, check No.

If you have ever been deported, check **Removal Date** and write the date that you were deported, as close as you can remember.

If you are in removal (deportation) proceedings before an immigration judge, check **Removal Date** and write "pending."

Part 3 of the form asks you questions about things you have done in the past. These questions are necessary to determine whether you need to ask for a waiver, as we discuss on Page 14 of this Manual. Remember that the government is generous in granting these waivers, so you should be completely honest about all the reasons why you need a waiver. The government may <u>not</u> give you a U-Visa if it finds out that you lied or hid something when you applied for a waiver. If you do not know if you need a waiver, it is best to apply for a waiver anyway.

Many people in detention will answer "Yes" to one or more of the questions below. If you answer "Yes," you must say what crimes you committed. The best place to do this is in your personal statement (see Page 30). For now, write "See personal statement" next to the check box. As we explain later, you will want to say the crime you committed, the approximate date you committed the crime, and briefly describe the circumstances.

In **question 10**, unless you are applying from outside the United States, leave the boxes in Part 10 blank or write "N/A" in <u>each</u> of the boxes.

Question 1 asks about your criminal record. Read the questions carefully..

If you have ever committed a crime for which you were not arrested, check **Yes** next to 1a.

If you have ever been arrested or detained, or picked up by immigration, check **Yes** next to 1b. This question includes both criminal *and* immigration arrests so be sure to list in the box below all arrests, including immigration arrests.

If you have ever been charged with a crime, check **Yes** next to 1c.

If you have ever been convicted of a crime, check **Yes** for 1d. You should check **Yes** even if the conviction has been wiped or expunged from your record.

If you were charged with a crime, and put in a special program, like drug diversion, check **Yes** next to 1e.

If you were put on probation or given a suspended sentence, check **Yes** next to 1f. If you have ever been on parole, you should also check **Yes** next to 1f.

If you have ever been in jail or prison, check **Yes** next to 1g. If you have ever been in immigration detention, you should also check **Yes** next to 1g.

| | tion. (Continued.) | | | |
|--|---|---|--|-----------|
| If you are outside the United Sta | tes, give the U.S. consulate | or inspection facility you want no | ified if this petition is | approved. |
| Type of Office (Check one): | Consulate Pr | e-flight inspection Port of En | try | |
| Office Address (City) | | U.S. State or Foreign Count | try | |
| Safe Foreign Address Where Ye | Whee Modification Sout - | Street Number and Name | | Apt. # |
| Sate Foreign Address where to | g want recitication Settl - 2 | Street (varioe) and (vario | | 7 |
| City | State/Province | Country | Zip/Post | al Code |
| | | | | |
| Part 3. Processing informat | ion. | | | |
| Have you EVER: Committed a crime or offense | for which you have not bee | n arrested? | Yes | □ No |
| Committed a crime or offense Been arrested, cited or detains | | | Yes | □ No |
| INS and military officers) for | • | | - | |
| e. Been charged with committing | | | Yes | □No |
| d. Been convicted of a crime or pardoned)? | offense (even if violation wa | as subsequently expunged or | Yes | □ No |
| Been placed in an alternative deferred prosecution, withheld | | e program (for example: diversion dication)? | . Yes | No |
| f. Received a suspended sentence | e, been placed on probation | or been paroled? | Yes | □ No |
| | | | Yes | □No |
| g. Been in juil or prison? | ion, amnesty, rehabilitation, | or other act of clemency or | Yes | □ No |
| g. Been in juil or prison? b. Been the beneficiary of a pare similar action? | | | [T] M | ☐ No |
| b. Been the beneficiary of a pare similar action? | | oriminal offense in the United Sta | nes? Yes | |
| Been the beneficiary of a pare similar action? Exercised diplomatic immunit | y to avoid prosecution for a the above questions, complet formation. | ste the following table. If you nee | d more space, use a sej | |
| Been the beneficiary of a part similar action? Exercised diplomatic immunit If you answored "Yes" to any of | y to avoid prosecution for a | | | sition. |
| Been the beneficiary of a parasimilar action? Excepted diplomatic inetunit If you answored "Yes" to any of sheet of paper to give the same in Why were you arrested, cited. | y to avoid prosocation for a the above questions, complet formation. Date of sevest, citation, detention, charge. | the the following table. If you nee Where were you arrested, cited, detained or charged? | d more space, use a sej Outcome or dispo (e.g., no charges files | sition. |
| Been the beneficiary of a parasimilar action? Excepted diplomatic inetunit If you answored "Yes" to any of sheet of paper to give the same in Why were you arrested, cited. | y to avoid prosocation for a the above questions, complet formation. Date of sevest, citation, detention, charge. | the the following table. If you nee Where were you arrested, cited, detained or charged? | d more space, use a sej Outcome or dispo (e.g., no charges files | sition. |

If you check **Yes** to any of the questions, fill out the table. Under **Why were you arrested...?**, write the crime the police suspected you of committing.

Under **Outcome or disposition**, write what happened. For example, if you were deported, write "Removed." If you paid a fine, write "Fine."

If you check **Yes** because you were picked up by immigration, under "Why were you arrested...?" write "Suspected immigration violation." If you are in immigration detention, under **Outcome or disposition**, write "In immigration detention."

| = | | |
|------|--|----------------|
| Par | rt 3. Processing information, (Continued.) | |
| 0 | ave you ever received public assistance in the United States from any assured, including the U.S. overment or any State, county, city or other municipality (other than emergency modical estment), or are you likely to receive public assistance in the future? | Yes |
| 3. H | ave yor. | |
| 9 | Engaged in prostitution or procurement of prostitution or do you intend to engage in prostitution or procurement of prostitution? | Yes |
| b | Ever engaged in any unlawful commercialized vice, including, but not limited to illegal gambling? | ☐ Yes |
| ¢ | Ever knowingly encouraged, induced, assisted, abetted or aided any alien to try to enter the United States illogally? | Yes |
| d | Ever illicitly trafficked in any controlled substance, or knowingly assisted, abetted or colluded in the illicit trafficking of any controlled substance? | Yes |
| | are you ever committed, planned or prepared, participated in, threatened to, attempted to, or conspired formation for, solicited funds for any of the following: | I to commit, g |
| a | . Highjacking or substage of any conveyance (including an aircraft, vessel, or vehicle? | Yes |
| b | Seizing or detaining, and threatening to kill, injure, or confinue to detain, another individual in order to compel a third peasen (isolading a governmental organization) to do or obstain from doing any act as an explicit or implicit condition for the release of the individual scient or detained? | Yes |
| c | Assassination? | Yes |
| d | . The use of any firearm with intent to endanger, directly or indirectly, the safety of one or more individual or to cause substantial damage to property? | Yes |
| 6. | The use of my biological agent, chemical agent, or nuclear weapon or device, or explosive, or other warpon or dangenous davice, with intent to endanger, directly or indirectly, the safety of one or more individuals or to cause substantial damage to property? | Yes |
| | ave you ever been a member of, solicited money or members for, provided support for, attended milit ction 2339D(c)(1) of title 18, United States Code) by or on behalf of, or been associated with an organ | |
| 3. | Designated as a terrorist organization under section 219 of the Immigration and Nationality Act? | Yes |
| b | . Any other group of two or more individuals, whether organized or not, which has engaged in or has a subgroup which has engaged in: | Yes |
| e. | Highjacking or subotage of any conveyance (including an aircraft, vessel, or vehicle? | ☐ Yes |
| d. | Seizing or detaining, and threatening to kill, injure, or continue to detain, another individual in order to compel a third person (including a governmental organization) to do or abstain from doing any act as an explicit or implicit condition for the release of the individual seized or | Yes |
| e. | detained? Assessination? | Yes |
| | The use of any firearm with intent to endanger, directly or indirectly, the safety of one or | Yes |

Part 3. Processing information. g. The use of any biological agent, chemical agent, or nuclear weapon or device, or explosive, or other weapon or dangerous device, with intent to entianger, directly or indirectly, the safety of one or more individuals or to cause substantial damage to property? b. Soliciting money or members or otherwise providing material support to a terrorist organization? Yes No 6. Do you intend to engage in the United States in: Yes No b. Any unlawful activity, or any activity the purpose of which is in apposition to, or the control or overthrow of the government of the United States? c. Solely, principally, or incidentally in any activity related to espiousge or substage or to violate any law involving the export of goods, technology, or sensitive information? Yes No Have you ever been or do you continue to be a member of the Communist or other totalitarian narty, except when membership was involuntary? 8. Have you, during the period of March 23, 1933 to May 8, 1945, in association with either the Nati Government of Gerastry or any organization or government associated or allied with the Nici Government of Gerastry, or we morted, incided, satisfied or otherwise peritogeted in the persecution of any person because of noce, religion, restorabily, membership in a particular social group or political apticinf? 9. Have you EVER ordered, committed, assisted, helped with, or otherwise participated in any act that involved: Yes No a. Torture or genocide? Yes No b. Killing, beating, or injuring any person? c. Displacing or moving any persons from their residence by force, threat of force, compulsion, Yes Ne or duross? d. Engaging in any kind of secual contact or relations with any person who was being subjected Yes No to force, threat of force, compulsion, or durass? e. Limiting or denying any person's ability to exercise religious beliefs? □Yes □No The persecution of any person because of race, religion, national origin, membership in a particular social group, or political opinion? Yes No If you answer "Yes," please describe the circumstances on a separate sheet(s) of paper. 10. Have you EVER advocated that another person control sary of the acts described in the proceding question, urged, or encouraged another person, to commit such acts? (If you answer "Yes," describe the circumstrates on a separate sheet(s) of paper.) Form I-918 (Nev. 11/23/10) Y Page 5

Question 2 asks you if you have ever received public assistance. If you have ever received Medicaid, unemployment, or food stamps in the United States, or any other kind of help from the government, check Yes. If you check Yes, you should attach a piece of paper to this main application listing any benefits you have received from the government. NOTE: if you were getting food stamps for your U.S. citizen children only, then the answer is "No." This question is only about benefits directly for YOU.

Question 3 asks you if you have ever committed certain crimes, or if you intend to commit them. Many people in detention will answer Yes to this question. If you answer Yes, you must say what crimes you committed. The best place to do this is in your personal statement (see Page 30). For now, write "See personal statement" next to the check box. As we explain later, you will want to say the crime you committed, when (approximately) you committed the crime, and briefly describe what happened.

Question 3c asks you if you have ever helped or encouraged anyone to enter the United States illegally. For example, if you sent money to your family to help them cross the Mexican border, check Yes. In your personal statement (see Page 30) you should explain what you did to help someone enter the U.S. illegally and why you did it. For example, if you helped your wife enter the U.S. illegally you should say so and then briefly say why. Also, if you paid or made arrangements for your child to come across the border illegally before or after you, you must answer Yes. You can then simply explain in your personal statement that you wanted your child to be with you.

Questions 9 and 10 ask you if you have ever committed certain violent acts, or told other people to commit those acts. Question 9b asks if if you have ever killed, beaten or injured someone. For example, if you were in a fight where you beat someone, even if they started it, check Yes. If you answer any of these questions Yes, you should explain what happened in your personal statement. We will help you write the statement later. For now, write "See personal statement" next to the check box.

Question 11 asks if you were present when someone did a violent act. If you have ever been present when someone else was tortured, beaten or injured, check Yes next to 11a. If you have been present when someone else was raped or forced to do a sexual act, check Yes next to 11c. If you check "Yes" you should explain what the situation was in your personal statement (see Page 30).

Question 12 asks you if you have ever been in the military or a paramilitary group, or been a prison guard. If you answer **Yes** to any question, you should explain why in your personal statement (see Page 30).

Question 14 asks you if you are in immigration proceedings.


Many people are in removal (deportation) proceedings and will answer **Yes** to one or more of these questions. If you answer **Yes** to any of these questions, you should explain why in your personal statement (see Page 30). For now, write "See personal statment" next to the check box. As we explain later, you will want to explain briefly why you are in deportation proceedings.

| 11. Have you EVER been present or nearby when any person was: 2. Intentionally killed, sortured, beaten, or injured? 3. Displaced or moved from his or her residence by force, compulsion or durens? 4. Displaced or moved from his or her residence by force, compulsion or durens? 5. No 6. In any way correptled or forced to engage in any kind of sexual connect or relations? 6. In any way correptled for forced to engage in any kind of sexual connect or relations? 7. If you arrower "Ves," please describe the circumstances on a separate sheet(s) of paper. 12. Have you (or has any member of your family) EVER served in, boos a member of, or boon involved in any way write. 6. Any neilitary unit, paramilitary unit, police unit, self-defense unit, vigilarte unit, nebel group, generally group, or issuagent organization? 6. Any group, unit, or enganization of any kind in which you or other peasors possessed, where the involved guarding prisoners? 6. Any group, unit, or enganization of any kind in which you or other peasors possessed, which is a supported, or used any type of military, paramilitary or weapons training? (If you answer "Yes," please describe the circumstances on a separate sheet(s) of paper. 13. Have your EVER received any type of military, paramilitary or weapons training? (If you answer "Yes," please describe the circumstances on a separate sheet(s) of paper.) 14. a. Are removal, exclusion, rescission or deportation proceedings EVER been initiated against you? 15. Have you EVER been removed, excluded or deported from the United States? 16. Have you EVER been removed, excluded or deported from the United States? 17. No 18. Have you EVER been denied a visa or denied admission to the United States? 18. Are you are paperated sheet of papers? 19. Have you EVER been denied a visa or denied admission to the United States? 19. No 19. Have you EVER been granted voluntary departures by an immigration officer or an immigration of a paperanse sheet of papers? 19. Have you ever, by fraud or within the | Part 3. Processing information. (Continued.) | | |
|--|--|------------------|------|
| b. Displaced or moved from his or her residence by force, compulsions or durens? Yes No e. In any way correpelled or forced to engage in any kind of sexual connect or relations? Yes No If you arrower "Vos," please describe the circumstances on a separate sheet(s) of paper. 12. Have you (or has any member of your family) EVER served in, bees a member of, or been involved in any way with: a. Any relitary unit, perantitary unit, police unit, self-deferse unit, vigilarte unit, seled group, Yes No guerrilla group, or invargent organization? b. Any prison, Juli, prison camp, detention camp, labor camp, or any other situation that Yes No moved guarding prisoners? c. Any group, unit, or organization of any kind in which you or other peasors passessed, Yes No transported, or used any type of weapon? If you answer "Yes," please describe the circumstances on a separate sheet(s) of paper. 13. Have your EVER received any type of military, paramilitary or weapons training? (If you Yes No answer "Yes," please describe the circumstances on a separate sheet(s) of paper. 14. a. Are removal, exclusion, rescission or deportation proceedings pending against you? Yes No b. Have your EVER been sension or deportation proceedings EVER been initiated against you? Yes No d. Have you EVER been ordered to be removed, excluded or deported from the United States? (If a visa was Yes No d. Have you EVER been granted voluntary departure by an immigration officer or an Yes No immigration judge and failed to depart within the allotted time? 15. Are yeu under a final order or civil peasity for violating section 274C (producing and/or using Ne Section 274C (producing and/or using Ne Section 274C (producing and/or using Ne Section 274C (producing and/or using Section 274C (produ | Have you EVER been present or nearby when any person was: | | |
| e. In any way correpelled or forced to engage in any kind of sexual connect or relations? Yes No If you arrower "Yes," please describe the circumstances on a separate sheet(s) of paper. 12. Have you (or has any member of your family) EVER served in, bees a member of, or boen involved in any way with: a. Any nilitary unit, peramilitary unit, police unit, self-defense unit, vigilarte unit, sehel group, Yes No guerrilla group, or invergent organization? b. Any prison, Jail, infoon camp, detention camp, labor camp, or any other situation that Yes No involved granding prisoners? c. Any group, unit, or organization of any kind in which you or other persons passessed, Yes No transported, or used any type of weapon? If you asswer "Yes," please describe the circumstances on a separate sheet(s) of paper. 13. Have your EVER received any type of military, paramilitary or weapons training? (If you Yes No answer "Yes," please describe the circumstances on a separate sheet(s) of paper. 14. a. Are removal, exclusion, rescission or deportation proceedings between the paper Yes No No Have generated, exclusion, rescission or deportation proceedings EVER been initiated against you? Yes No No Have gone EVER been exclusion, rescission or deportation proceedings EVER been initiated against you? Yes No No Have you EVER been ordered in be removed, excluded or deported from the United States? Yes No No Have you EVER been arended a visa or denied admission to the United States? Yes No No Have you EVER been granted voluntary departure by an immigration officer or an Yes No No Interest I | a. Intentionally killed, tertured, besten, or injured? | Yes | □ No |
| If you arrown "Yos," please describe the circumstances on a separate skeet(s) of paper. 12. Have you (se has any member of your family) EVER served in, bees a member of, or been involved in any way write: a. Any military unit, peramilitary unit, police unit, self-defense unit, vigilarie unit, nebel group, | b. Displaced or moved from his or her residence by force, compulsion or duress? | Yes | □ No |
| 12. Have you (or has any member of your family) EVER served in, been a member of, or been involved in any way with: a. Any military unit, persantlitary unit, police unit, self-defense unit, vigilante unit, nebel group, | c. In any way compelled or forced to engage in any kind of sexual contact or relations? | · 🔲 Yes | □ No |
| a. Any military unit, peramilitary unit, police unit, self-defense unit, vigilante unit, nehel group, generally group, or insurgent engentiation? b. Any prison, jail, prison camp, detention comp, labor camp, or any other situation that imvolved guarding prisoners? c. Any group, unit, or organization of any kind in which you or other persons passessed, | If you answer "Yes," please describe the circumstances on a separate sheet(s) of paper. | | |
| B. Any prison, Jail, prison camp. detention camp, labor camp, or any other situation that | Have you (or has any member of your family) EVER served in, been a member of, or been involved | is any way with: | |
| timelved guarding prisoners? c. Arty group, unit, or organization of any kind in which you or other peasors passessed, | | Yes | □ No |
| If you answer "Yes," please describe the circumstances on a separate sheet(s) of paper. 3. Have your EVER received any type of military, paramilitary or weapons training? (If you answer "Yes," please describe the circumstances on a separate sheet(s) of paper.) 4. a. Arts removal, exclusion, receisation or deportation proceedings pending against you? | | Yes | □ No |
| 3. Have your EVER received any type of military, paramilitary or weapors training? (If you arower "Yes," please describe the circumstances on a separate sheet(s) of paper.) 4. a. Art removal, exclusion, rescission or deportation proceedings pending against you? | | Yes | □ No |
| answer "Yes," please describe the circumstances on a separate sheet(s) of paper.) 4. a. Art removal, exclusion, rescission or deportation proceedings pending against you? | If you answer "Yes," please describe the circumstances on a separate sheet(s) of paper. | | |
| b. Have rentoval, exclusion, rescission or deportation proceedings EVER been initiated against you? | | Yes | No |
| E. Have you EVER been ordered to be removed, excluded or deported from the United States? Description of the PVER been ordered to be removed, excluded or deported from the United States? E. Have you EVER been denied a visa or denied admission to the United States? (If a visa was denied, explain why on a separate sheet of paper.) E. Have you EVER been granted voluntary departure by an immigration officer or an immigration judge and failed to depart within the allotted time? E. Are you under a final order or civil penalty for violating section 274C (producing and/or using false documentation to unlawfully satisfy a requirement of the Immigration and Nationality Act?? 16. Have you ever, by final or willful misrepresentation of a material fact, sought to procure, or procured, a visa or offset documentation, for early into the United States or any timingration benefit? | 4. a. Are removal, exclusion, rescission or deportation proceedings pending against you? | Yes | □ No |
| d. Have you EVER been ordered to be removed, excluded or deported from the United States? | b. Have removal, exclusion, rescussion or deportation proceedings EVER been initiated against you | ? Yes | □ No |
| Have you EVER been denied a visu or denied admission to the United States? (If a visu was deused, explain vely on a appearable sheet of paper.) 1. Have you EVER been granted voluntary departure by an immigration officer or an immigration judge and failed to depart within the allosted time? 15. Are you under a final order or civil penalty for violating section 274C (producing and/or using falle documentation to unlawfully satisfy a requirement of the Immigration and Nationality Act?? 16. Have you ever, by finand or writful misrepresentation of a material fact, sought to procure, or procured, a visu or offset documentation, for entry into the United States or any immigration benefit? | c. Have you EVER been removed, excluded or deported from the United States? | Yes | □ No |
| Content of the Content of the Content of C | d. Have you EVER been ordered to be removed, excluded or deported from the United States? | Yes | □ No |
| immigration judge and failed to depart within the allotted time? 15. Are you under a final order or civil penalty for violating section 274C (producing and/or using faile documentation to unlawfully satisfy a requirement of the Immigration and Nationality Act?? 16. Have you ever, by finated or willful misrepresentation of a material fact, sought to procure, or procured, a visa or offset documentation, for early into the United States or any limmigration benefit? | | Yes | □ No |
| fishe documentation to unlawfully satisfy a requirement of the Immigration and Nationality Act)? 16. Have you ever, by fruid or willful misrepresentation of a material fact, sought to procure, or | | Yes | No |
| procured, a visa or offset documentation, for entry into the United States or any immigration benefit? | false documentation to unlawfully satisfy a requirement of the Immigration and Nationality | Yes | □No |
| | procured, a visa or other decumentation, for entry into the United States or any immigration | Yes | □No |
| 17. Flave you ever left the United States to avoid being drafted into the U.S. Armed Forces? | 17. Have you over left the United States to avoid being drafted into the U.S. Armed Forces? | ☐ Yes | □ No |

Question 15 asks if the government has punished you for using false documents for immigration. If you check **Yes** you should explain why in your personal statement (see Page 30).

You should answer **No** if you used false documents to enter the country but were not punished. This question asks only if you were caught and specifically punished for using false documents.

Question 16 asks if you have ever used someone else's documents or used fake documents or told a lie to get a visa, or to enter or stay in the United States. If you check **Yes** you should explain why in your personal statement (see Page 30).



Question 18 only applies to people who have or once had a J visa. If you have never had a J visa, check **No**.

Question 22a asks if you have a "communicable disease of public health significance": a dangerous infectious disease. For example, do you have syphilis, gonorrhea, tuberculosis and leprosy. If you have a dangerous infectious disease other than HIV/AIDS, check Yes.

Question 22b asks if you have a physical or mental disease that means you might hurt yourself or others.

Part 4 asks you about your family.

Even if you are not applying to bring your family members to the U.S., you must provide the requested information about your spouse and all of your children, if any. Attach a separate sheet of paper if you do not have enough room on the form to list of all your children. Remember only to include your spouse if you have been legally married. If you are no longer living with your spouse but have not been legally divorced, you still need to include your spouse here.

Part 5 of the form asks you if you are filing on behalf of family members.

You can apply for your spouse and children to join you in the United States by filling out a form called *Supplement A*. You can apply for your family members after you get out of detention—you do not have to do it now. If you have filled out Supplement A yourself, check **Yes**. Otherwise, check **No**.

Part 6: Check the form for mistakes and then SIGN and DATE the form using a PEN (not a pencil). Use eight numbers to show the date (for example, February 1, 2012 should be written 02/01/2012).

Part 7: leave blank.

Once you have completed the form, you should review your application very carefully to ensure there are no mistakes.

Step 3: Fill out the waiver form (if applicable)

The next step in your application is asking for a *waiver* by filling out Form I-192. There are a few reasons why people might not be allowed to stay in the United States: for example, they might have committed a crime, or they might have entered the country illegally. Read Requirement 4 in Part I of this guide for more advice. If you think one of these reasons applies to you, you need to ask the government for a waiver, which gives you a second chance to stay here.

What if you are not sure whether you need a waiver? In that case, it is best to apply for one. If it turns out that you do not need one, it will not hurt to have asked. You should apply for a waiver unless you are certain you do not need one.

Now we will help you fill in form I-192. Appendix 4 provides a blank Form I-192. The form is also available at www. uscis.gov.

Under **File No**, write your *alien number*, if you know it. If you do not know it, write "Unknown."

Questions 1–6 ask you your name, date of birth, citizenship, and any addresses you have lived at over the past five years. If you have more than one family name, write them all.

Question 7–10 are for people who are outside the United States. If you are currenty in the U.S. write "N/A" for each of questions 7, 8, 9 and 10.

Question 11 asks you why you want to stay in the United States. Write the main reasons you want to be here. Emphasize any family, work and/or community ties here.

Question 12 asks you why you might not be allowed to be in the United States. Read Requirement 4 of Part 1 again to find out what those reasons are.

Make sure you give all the reasons you might not be allowed to stay in the United States.

You should look back at part 3 of Form I-918. Each question you answered **Yes** is a reason that you might need a waiver. So, for each question you answered **Yes**, explain what happened here.

If you have entered the United States illegally, you should mention your illegal entry here.

Question 13 asks you whether you have ever asked for a waiver before. If you have ever filled out form I-192 before, check have, and write the last time you filled it out, and where you filled it out. If you have not filled out form I-192 before, check have not.

| Department of Homeland Security U.S. Citizenship and Immigration Ser | vices | Permiss | -192, Application for Advance ion to Enter as Nonimmigrant Section 212(d)(3)(A)(ii) of the INA | |
|---|---|------------------------------|--|--|
| (Read instructions Type or Print in Bi | to the form.) ack Ink | | Fee Stamp | |
| | | | File No. A- | |
| section 212(d)(3)(A)(ii) of the Immig- | neland Security for permission to ration and Nationality Act (INA) | to enter the United St). | ates temporarily under the provisions of | |
| I. Full Name | | | 2. Date of Birth (now/old/yyyy) | |
| 3. Place of Birth (City-Town, State Provin | вся, Спавітуў | | 4. Present Citizenship/Nationality | |
| Present Address, Telephone Number, a | nd E-Mail address | | | |
| 6. All addresses at which I have resided d | uring the past 5 years (Use a separa | ite sheet of paper, if ne | resiery.) | |
| | | | | |
| | | | | |
| 7. Desired Port of Entry into the United S | bies | | 8. Means of Transportation | |
| 9. Proposed Date of Entry | 10. Approximate Length of | Stay in the United St | ites | |
| 12. I believe that I may be inadmissible to | the United States for the following | reaser(s) and so other | 3: | |
| 13. have have not previously if | led an application for advance perm | sission to enter as a ne | innigrant | |
| | , at | | | |
| oe, | nonimmigrant status, you do n | | uestions 14 through 17. | |
| If you are an applicant for T and U | | | | |
| If you are an applicant for T and U | | | ong, and in what immigration status? | |
| 66 | | | ong, and in what immigration status? | |

You do not need to answer questions 14, 15, 16 and 17: just write "N/A" for each question. In question 18, sign and date the form. Leave question 19 blank.

Next, we'll help you fill out the form that lets you ask for a waiver without paying any fee.

Ask the government to let you apply for free

Applying for a waiver costs hundreds of dollars (currently \$585) but most people in detention will qualify to apply for free because they do not have any income. At Appendix 5, we included a blank fee waiver form (Form I-912). The form is also available at www.uscis.gov. We recommend you use the Form I-912 to ask the government to let you apply for free. However, if it is too difficult for you to complete this form, you can also write on a separate piece of paper the reasons why you need to apply for the waiver for free (for example, you are in detention and have no job and no income).

The government may let you apply for free if you answer "Yes" to one of the three questions below:

Are you on a public benefit?

If you, your spouse or your children are receiving food stamps or Medicaid, or another public benefit, then the government may let you apply for free.

Do you have a low income?

If you do not earn much money, the government may let you apply for free. In order to decide, the government will add up the money that everyone in your household makes.

Is there another reason you cannot pay?

If you show the government you cannot pay—for example, if you have been fired because you were detained by ICE—then it may let you apply for free.

Form I-912 01/02/12 V

In **line 1**, fill out your name. If you have two family names, write them both. In **line 2**, write your *alien number*, if you know it; otherwise, write "Unknown." In **line 3**, write your *valid* social security number, if you have one; otherwise, write "N/A." In **line 4**, write your date of birth.

In **line 5**, check the box next to your marital status.

In line 6, write "I-192."

If you are applying on behalf of your spouse and children, and they need waivers as well, this is where you fill out their names. You should leave this section blank unless you have already filled out a I-918 Supplement A for your children.

| efore you | fill out this form, pleas | e read the | instruct | tions. | | | FOR USCIS USE ONL | LY |
|------------|---|---|----------|-----------------------------------|---------------|-----------------------------|----------------------------|-------|
| Section 1 | . Information Abo | out You | | | | | Application Receipted A | .t |
| | | | | | | | USCIS Field Office | |
| Line 1. a. | Family Name (Last | Name) | | | | | Fee Waiver Approv | |
| Line 1. b. | Given Name (First) | Name) | | | | | Fee Waiver Denied | |
| Line 1. c. | Middle Initial | | | | | | □column _ | |
| Line 2. | Alien Registration N (A-Number) (number | | A | | | | USCIS Service Center | ved |
| Line 3. | U.S. Social Security | Number | | | | | Date: | |
| | (SSN) (9 numbers only) |) | | | | | Fee Waiver Denied | 1 |
| Line 4. | Date of Birth | | | (mm | (dd/yyyy) | | Date: | |
| Line 5. | Marital Status | Never N | /arried | | _ | arriage Annu | lled | |
| | | Legally | Separa | ted Divo | rced W | idow(er) | | |
| Line 6 | Applications and Pet | titions I | | | | | | |
| Line 6. | Applications and Pet (Enter the form num of the application(s) petition(s) for which are requesting a fee | ber(s) and/or you waiver. | | | | | ded in the fee waiver requ | ıest. |
| Section 2 | (Enter the form num of the application(s) petition(s) for which are requesting a fee | ber(s) and/or you waiver. mation i | if Dep | endent(s) are I | ncluded in Th | is Request | | iest. |
| Section 2 | (Enter the form num of the application(s) petition(s) for which are requesting a fee Additional Infor | ber(s) and/or you waiver. mation i | if Dep | endent(s) are I | ncluded in Th | is Request | aper.) | uest. |
| Section 2 | Enter the form num of the application(s) petition(s) for which are requesting a fee Additional Infor | ber(s) and/or you waiver. mation i if applical | if Dep | endent(s) are I vou need more spa | ncluded in Th | is Request ate sheet of pe | aper.) | uest. |
| Section 2 | Enter the form num of the application(s) petition(s) for which are requesting a fee Additional Infor | ber(s) and/or you waiver. mation i if applicat A-Numb (If applic | if Dep | endent(s) are I vou need more spa | ncluded in Th | is Request ate sheet of pe | aper.) | uest. |
| Section 2 | Enter the form num of the application(s) petition(s) for which are requesting a fee Additional Infor | ber(s) and/or you waiver. mation i if applicat A-Numb (If applic | if Dep | endent(s) are I vou need more spa | ncluded in Th | is Request ate sheet of pe | aper.) | uest. |
| Section 2 | Enter the form num of the application(s) petition(s) for which are requesting a fee Additional Infor | ber(s) and/or you waiver. mation i if applical A-Numb (If applic A- | if Dep | endent(s) are I vou need more spa | ncluded in Th | is Request ate sheet of pe | aper.) | uest. |
| Section 2 | Enter the form num of the application(s) petition(s) for which are requesting a fee Additional Infor | ber(s) and/or you waiver. mation i if applicat A-Numb (If applic A- A- | if Dep | endent(s) are I vou need more spa | ncluded in Th | is Request ate sheet of pe | aper.) | uest. |
| Section 2 | Enter the form num of the application(s) petition(s) for which are requesting a fee Additional Infor | ber(s) and/or you waiver. mation i if applicat A-Numb (If applic A- A- A- A- | if Dep | endent(s) are I vou need more spa | ncluded in Th | is Request ate sheet of pe | aper.) | uest. |
| Section 2 | Enter the form num of the application(s) petition(s) for which are requesting a fee Additional Infor | ber(s) and/or you waiver. mation i if applicat A-Numb (If applic A- A- A- | if Dep | endent(s) are I vou need more spa | ncluded in Th | is Request ate sheet of pe | aper.) | uest. |

| | Basis for Your Request (Check any | | | |
|-------------|---|------------------------------------|-----------------------------|--|
| ie 8. a. | I am or a relevant member of n (complete Sections 4 and 7) | ny household is currently rece | eiving a means-tested b | enefit. |
| ne 8. b. | My household income is at or | | overty Guidelines. (con | nplete Sections 5 and 7 |
| ne 8. c. | ☐ I have a financial hardship. (co | implete sections 5, 6 and 7) | | |
| ection 4. I | Means-Tested Benefit | | | |
| ne 9. | Complete the Table Below (If you no | eed more space, attach a sepc | arate sheet of paper.) | |
| | Name of Person Receiving the Benefit | Name of Agency Awarding Benefit | Date Benefit Was Awarded | Is This Benefit Being Received Now? |
| | | | | Yes No |
| | | | | ☐ Yes ☐ No |
| | | | | ☐Yes ☐No |
| | | | | □Yes □No |
| ection 5. I | Household Income (Provide evidence | ce of monthly income or othe | r support.) | |
| ine 10. | How many dependents (for tax pur | irnoses) live with you? | | |
| | 1101 | | (round to | o the nearest dollar) |
| ine 11. | Average monthly wage income from | om household members | | |
| ine 12. | Other money received each month | a (child sunnort snousal | | |
| IIIC 12. | support, unemployment, etc.) | (Cilid Support, spousar | | |
| | Total (USCIS will compare this a Poverty Guidelines) | amount to Federal | | |
| | • | | | |
| | | | | |
| | | | | |

The box on page 27 tells you the three reasons the government may let you apply for free. This is where you say which reasons apply to you. You can check more than one box if more than one reason applies to you.

If you, your spouse or your children are receiving a public benefit, check line 8a and fill out section 4, as described below.

If your household income is low, check **line 8b** and fill out section 5, as described below.

If you cannot pay for some other reason, check line 8c and fill out section 6, as described below.

Fill out this section if you checked line 8a.

If you checked line 8a, list the public benefits in line 9. In the first column, if you are receiving the benefit, write your name; if your child is receiving the benefit, write the name of your child and then write "(child)." In the second column, write what kind of benefit it is: for example, "Food Stamps." In the third column, write when the benefit started as best you can remember. In the fourth column, check "Yes" if the benefit is still being received.

Fill out this section if you checked line 8b.

In **line 10**, fill out the number of people in your household. Include yourself, your spouse, your parents if they live with you, and any unmarried children under 21 who live with you.

In **line 11**, write how much money the people in the household earn in an average month.

In **line 12**, write how much other money comes into the household in an average month, such as child support or disability.

Then add lines 11 and 12 together, and write the sum next to **Total**.

| | Describe your particular situation. Be sure to include how t | |
|-----|---|--|
| | the costs were) or loss of income that you have experienced attach a separate sheet of paper.) | d (and what that loss was). (If you need more space, |
| 13. | | |
| | | |
| | | |
| | | |
| | | |
| | | |
| | | |
| | | |
| | | |
| | | |
| | | |
| | If you are currently unemployed, you must complete | Lines 14 and 15. |
| 14. | Date that you became unemployed | |
| 15. | Amount of unemployment compensation (monthly) that | you are receiving (enter dollars) |
| 16. | List your assets and the value of your assets. (If you need | d more space, attach a separate sheet of paper.) |
| | Type of Asset | Value (enter dollars) |
| | 27. | ` ` ` |
| | | |
| | | |
| | | |
| | | |
| | | |
| | TOTAL Value of Assets | |
| | | |
| | | |
| | | |

Section 6. Financial Hardship (Cont'd)

List your average monthly costs, and provide evidence of monthly payments where possible. (If you need more space, attach a separate sheet of paper.)

Line 17.

| Type of Cost | Value (Enter Dollars) | Type of Cost | Value (Enter Dollars) |
|------------------|-----------------------|---------------------|-----------------------|
| Rent | | Insurance | |
| Mortgage | | Loan Payment | |
| Food | | Commuting Costs | |
| Utilities | | Medical | |
| Child/Elder care | | School | |
| | | TOTAL Monthly Costs | |

Section 7. Your Signature and Authorization

Do not sign your Form I-912 until it is complete and you are ready to file.

release of any information, including the release of my Federal tax returns, that USCIS needs to determine my eligibility.

Each person applying for a fee waiver request must sign Form I-912. This includes individuals identified in Sections 1 and 2 if 14 years of age or older. (If you need more space, attach a separate sheet of paper.)

| | , | , | | |
|----------|----------------------|---|------|------------------------------|
| Line 18. | Your Signature | | Date | |
| | Additional Signature | | Date | |
| | Additional Signature | | Date | |
| | Additional Signature | | Date | |
| | Additional Signature | | Date | |
| | Additional Signature | | Date | |
| | Additional Signature | | Date | |
| | Additional Signature | | Date | |
| | | | | Form I-912 01/02/12 V Page 4 |

Fill out this section if you checked line 8c.

Line 13 asks you to describe your situation in your own words, and explain why you cannot pay. For example, if you are in detention, you should say so, and say that being detained has made it harder to pay the fee because you have no income.


If you have been fired or laid off, or if you quit your job, write the date this happened in line 14.

The government also wants to know if you have *assets*—things with significant value, like a car or a computer you own. Try to think of all the assets you own. Then list them in line 16. Add up their total value, and write this next to TOTAL Value of Assets.

In **line 17**, write roughly how much you spend every month on each item. If you have any other monthly costs, add them on an extra sheet of paper. This also includes any family expenses. Then add up all your monthly spending and write it next to **TOTAL Monthly Costs**.

Sign and date the form next to **Your Signature**. Leave the other signature spaces blank.

Step 4: Write a personal statement about what happened to you



Tell Your Story

You must include a personal statement about what happened to you with your U-Visa application. This statement is your opportunity to tell the government why you should get a U-Visa. Remember there is no court hearing or interview - the statement is your only opportunity to explain everything that happened to you. So you should tell the government how you meet all the requirements: *crime*, *helpfulness*, and *harm*. Read Part I of this Manual again to remind yourself of what these requirements are. You should also say why you deserve foregiveness for any crimes you have committed or for any immigration violations.

The statement also helps you explain any gaps in your story or anything that might seem strange to the government. For example, if you did not seek medical help after being injured, you can explain that you could not afford to, or that you were afraid to because you did not have papers. You can also use your statement to explain any answers to questions on the other U-Visa forms you filled out.

Your personal statement must be in English so if you do not speak English you will need to find someone to help you translate it into English. But, be sure to include your original statement in your native language because the government likes to get written statements in your own language, as long as you have it translated.

At Appendix 6, we have included blank paper for you to write your personal statement.

Content of Your Personal Statement

Below is a list of questions you should answer in your statement. There is no form so these questions are a way to get you started. The first box asks some basic questions about you. The middle three boxes ask questions about the three U-Visa requirements. The last box asks questions about why you should get a waiver, if you need one. Try to write a statement that has answers to all of these questions.

Questions you should answer in your statement

About you

- What is your full name?
- What is your date of birth?
- Where were you born?

- When did you come to the U.S.?
- How did you come to the U.S?
- Why did you come to the U.S.?

The crime



- What crime were you the victim of?
- Who did the crime?
- Did they do it once, or many times?
- When did it happen?

- Where did it happen?
- How did it happen?
- Did anyone see it happen?

How you were hurt?



- How did the crime hurt you?
- Were you hurt physically?
- Were you hurt mentally?
- How badly were you hurt?
- If you were already sick, did the crime make you worse?
- Did you recover?

- Did you take any medicine?
- Did you see a doctor or a therapist?
- If you didn't get help, why not?
- Did anyone else know you were hurt?
- If you suffered domestic abuse, did you suffer harm over a period of time? If so, explain.

How you helped police?



- Did the police come?
- Did you call the police?
- If you didn't call the police, why not?
- Were you afraid to call the police?
- Did you make a statement to police?
- Was the person charged with a crime?
- Did you tell the police who did the crime?
- Did you help the police in any other ways?
- Did they make any arrests?
- Was there a trial?
- Did you testify at the trial?
- Was the person convicted?

Why you should get a waiver

You only need to answer these questions if you are applying for a waiver. See Part I, Requirement 4.

- Why do you need a waiver?
- Did you commit a crime or break immigration laws?
- Why did you break the law?
- Do you regret doing it?
- Have you changed your life since then?
- Did you use drugs as a way of coping with the daily abuse you suffered?
- How will you avoid breaking the law in the future?
- Were you in jail or on probation?
- Did you attend all the meetings and classes you had to go to?
- Do you have family in the United States? How will it affect them if you leave?

How do I write my statement?

Look at the template below. It shows you what the beginning of your statement should look like. The shaded parts at the beginning show where you should put your own name, your place and date of birth, the date when you came to the United States, and so on. The shaded parts further down the statement show where you should describe in your own words the crime you suffered, how it hurt you, how you helped police, and why you need a waiver. The government wants to hear what happened to you in your words. Do not worry about spelling or grammar mistakes.

Break your statement into sections and number each paragraph. This will help your statement look neat and organized.

The template below is not a whole statement. We have left gaps where you should put in your own words.

IMPORTANT NOTE: refer back to the Chart on Page 31 to see what questions you must answer in your statement.

Declaration of (Full Name) in Support of U-Visa Application

- 1. My name is (full name).
- 2. I was born in (place of birth) on (date of birth).
- 3. I first came to the United States on (date).
- 4. (Explain how you came to the United States.)
- 5. (...)
- 8. On (date), I was the victim of (crime).
- 9. (Say who did the crime.)
- 10. (Explain what happened to you.)
- 11. (Give more details about the crime.)
- 12. (...)

(Keep going. Write about how you were hurt, how you helped the police, and why you need a waiver.

IMPORTANT NOTE: You must include that you sign the statement under the penalty of perjury and that everything is true and correct to the best of your knowledge.

You MUST sign and date the statement in pen.

31. I declare under penalty of perjury that the foregoing is true and correct to the best of my knowledge and belief.

Signature

Full name Today's date

Read over your draft

When you have finished your draft, you should look back through it. Make sure you have explained how you meet all the requirements for a U-Visa, and that you have included every piece of information that could help your application. Again, refer to the Chart on Page 31 to make sure you include all of the necessary information that applies to you.

Remember to always tell the truth: if you are caught lying, you may not get a U-Visa.

Questions

1. "How long should my statement be?"

It does not have to be long. All you need to do is explain what happened to you, the harm you suffered, how you helped the police, and why you should get a waiver.

2. "Does the statement have to be in English?"

Yes, the statement must be in English. If you cannot write in English, write it in your native language and ask someone to translate it for you. See Page 38 for more information on translation.

You have now done everything you need to do to get a U-Visa. Next, at Step 5, we talk about how you can make your application stronger, by gathering extra documents.

Step Five: Try to Obtain Additional Documents to Support your Case

You can help your case by sending the government extra documents, like the police report from the crime you suffered, or a letter from a doctor. In this section, we will help you collect these documents. Although these documents are not necessary (you can still apply for a U-Visa without them) they help strengthen your case. You should do everything possible to obtain at least some of these additional documents.

Get your police report and court records

It is useful to have a copy of your police report and court records when you apply for a U-Visa. But first, we will explain what these documents are.

What's in the police report?

When the police investigated the crime of which you were a victim, they made a *police report*. This report will contain your name, the names of any suspects or witnesses, a description of what the police saw happening, and a record of what people told the police. It is kept on file at the police department. It will be useful for you to have a copy. It will show:

- that a crime was committed
- what the police saw and heard
- whether you helped the police
- whether you suffered harm
- the police report number, which will help other people identify the crime

IMPORTANT NOTE: although not required, it is very helpful and beneficial to your application to include a copy of the police report. Fortunately, as a victim of a crime, it is typically easy to obtain a copy of the police report.

You can also try to get court records. If the police charged someone for the crime you were a victim of, there will be *court records* of the case. These records will include the charges, and they will say what happened at each court hearing. It will be useful to have these records. They will show:

- that you were the victim of a crime
- who was charged
- what the charges were
- whether they pleaded quilty
- whether they were tried and found guilty
- the case number, which will help other people identify the case

These documents are useful because they prove that a crime happened and that you helped the police. They may also prove that you were harmed. This is why it is important to try to get these documents. But they are not essential, so do not worry if you find it impossible to get them.

Get a copy of your police report

To get a copy of your police report, you need to ask the police who investigated the crime. This is the same police department that signed the Supp-B.

Most police departments ask you to fill out a form to get a copy of your police report. You might ask someone outside

of detention to check the website of the police department. It will explain how to get the form and fill it out, and where to send it. Or, you or someone helping you can call the police department and find out how to get a form for requesting a police report.

Some police departments make you send a stamped envelope, so they can send the form back to you. Some also charge a small fee.

If you are unable to get the police department's form for requesting records, then write a letter. In the letter say that you were the victim of a crime which they investigated. Explain that you cannot send them the form because you are in immigration detention. **Give the police this information:**

- your full name, sex, and date of birth
- the time and place that the crime happened
- the names of any witnesses
- the names of any suspects
- the police report number, if you know it
- anything else you think will help find the report

Attached at Appendix 7 is a sample letter to the police. You can use this letter to try to get your police report.

Get a copy of the court records

If the police charged someone with a crime against you, you can ask the court for records of the case.

The *clerk of the court* handles the court records. But different clerks have different rules. Sometimes they ask you to fill out a form. Sometimes they ask for a fee. If you have someone

helping you, get them to visit the court's website and find out how to ask for records

Often, a first step in getting the court records is finding the *case number*. Once you have this number, it is much easier to ask for copies of the court records. Some court websites let you search for the case number using the name of the person who harmed you—called the **defendant**. Otherwise, see if you can get help from someone outside of detention to visit the court to ask how to find the case number and get a copy of the court records. They should be ready to tell the clerk the name of the defendant (if you know it), and around when the charges were filed. They should ask for a copy of all the court records, including the complaint, the plea, the disposition, the judgment, and all the minute orders.

If you do not have anyone to help you, you can write to the clerk of the court to ask for a copy of the records. Explain that you

were the victim of the crime. Say that you are in immigration detention.

Tell the clerk:

- the defendant's name and date of birth, if you know it
- the case number, if you know it
- the date that charges were filed, as nearly as you can remember
- your detention address
- that you would like a copy of the complaint, the disposition, and any minute orders that show a conviction.

Call the court to find out the address to send your letter. Tell the clerk what you have written, and make sure it is enough for them to help you.

Often, court records are destroyed after a certain time. Do not worry if you cannot get a copy of the records: they are very useful, but they are not essential.

Finding phone numbers and addresses

In detention, it can be hard to find phone numbers and addresses. You could try asking a deputy if there is a telephone directory you could use. But often, the easiest way is to get help from outside.

Make a list of phone numbers you want: these might include police departments, courts, and doctors. Then think of a friend or relative who could look them up for you. Or ask someone else in detention if they could phone a friend and find them out for you.

When you have the phone numbers, call and ask for the address yourself. That way, you can be sure your letter will be sent to the right place.

Get letters from doctors and mental health professionals

When the government looks at your application, it is very interested in seeing evidence that you suffered harm. So it helps to have *letters from doctors and/or mental health professionals* (therapists, counselors, psychologists, psychiatrists, etc.), which prove that you suffered emotional and/or physical injuries. It is also useful to have copies of your *medical records*. In this step, we will explain how to get these papers.

Remember that these documents are not necessary but are helpful if you have them or can get them.

Obtain medical records from hospitals/clinics

Contact the clinic or hospital that treated you for your injuries and ask for a complete copy of your medical records. If you have someone helping you obtain your medical records, that person will need to sign a "medical release" in order for the hospital to release your records to someone other than you. To obtain the "medical release" ask the person helping you to contact the hospital or clinic to get a copy of their release. You will then need to sign the release and the signed release must be given to the hospital or clinic before they will release the records.

Obtain letters from doctors and/or mental health professionals

These letters are not the same as medical records. They are written specially to describe what harm you suffered and what treatment you have received. If a doctor treated you for the injuries you suffered as a victim of a crime, you can ask your doctor for a letter explaining your injuries and any treatment you received. Similarly, if a mental health professional helped you deal with the mental harm you faced, ask them for a letter explaining what you suffered (for example, depression, post traumatic stress disorder, etc.).

Call the doctor and/or mental health professional and explain that you would like a letter which says:

- what harm you suffered, and how serious it is
- how it has affected you and your life
- whether it made any other conditions worse
- what treatment you received
- how you responded to treatment

Does the evidence match your statement?

When you collect documents, you should look again at the statement you wrote in Step 4.

Make sure what you have said about the crime you suffered matches up to the evidence. For example, does the medical report match the injury you say you suffered in your personal statement? If it does not match up, you should either change your personal statement or talk about why the medical report is different.

Get letters from friends, family and community members

Letters from people who saw or heard what happened to you are a good way of showing you suffered harm because of the crime. You can also get letters from people who saw what effects the crime had on you mentally and/or physically. Also, letters can help if you need a waiver because of crimes or immigration violations you committed in the past. Letters from friends, family, and/or community members can help show that you have strong ties in the United States and that you deserve to stay here. These letters should be detailed. For example, if a family member witnessed that you were sad after the crime, they should not only say in their letter that you were sad. They should also say why they think you were sad - for example, that you cried a lot, or you had a hard time sleeping.

These letters can be in a foreign language, but they have to be translated into English when you send them to the government. We explain later how to get them translated.

Think carefully about who to ask. The more letters you get, the better. Other than family and friends, you might also see about getting letters from the following people (if applicable):

- Teachers
- Leaders in churches, mosques, synagogues, temples or other religious institutions
- Teammates, if you played sports
- Co-workers

Once you get the letters, you can send them with the rest of your application.

Other Evidence

Think about whether there are other documents that might help show what happened to you. Below is a list of other documents to try to get.

Other Evidence of the Crime and your Helpfulness to the Police:

- Pictures of your injuries
- Restraining order(s) sometimes called protection orders
- Record of any 911 calls
- Newspaper articles describing the crime

Other Evidence to Show that you are a Good Person and Deserve to be Forgiven for Crimes and/or Immigration Violations:

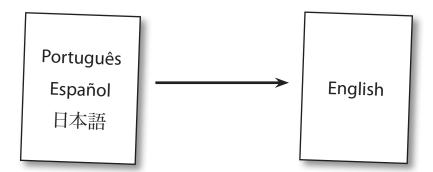
- Evidence to show your community ties (volunteer work, awards received, work history, etc.)
- Evidence of rehabilitation (for example, if you used to abuse drugs or alcohol, evidence that you have taken classes and are rehabilitated)
- Copies of birth certificates of U.S. citizen children
- Letters from work supervisors, church clergy, your child's teacher(s), neighbors and friends talking about what a good person and/or parent you are
- Letters from family or friends in your home country describing how difficult your life would be if you had to return.

Step Six: Put together your application

Congratulations!

You have gathered all the documents you need to apply for a U-Visa. Below are the remaining steps you must take to finish your application.

Get documents translated



If any of the documents that you will send with your application is in a language other than English, you will need to get them translated. If you have a friend or family member help you with the translation, be sure they are fluent in both languages. It does not have to be the same person who translates all of your documents. You should always send the government both the original document and the translation.

Anyone who translates a document for you must write this at the end of the document and sign it:

I certify that I am competent to translate from (Spanish/Chinese/...) into English. I certify that this translation is complete and accurate.

Signature (Name of translator)

Get the cover letter ready

At Appendix 8, we have attached a cover letter for you to use. It is important that you send the cover letter at the front of your U-Visa application. It makes your application look more professional, and it helps the government understand what you are applying for.

Most of the cover letter is written for you. You only need to fill in the blank spaces that we have left, such as your

name, date of birth, and country of origin.

Make sure you do not confuse the cover letter for your whole application with the cover letter you use to get a Supp-B from police. *See Part II, Step 1*.

My address:

Date:

In the top right of the letter, you should write the address where you want to receive mail (ideally a friend or family member's address) and today's date. You should do everything possible to find a "safe" address where you can receive mail. That way, if you move, your mail will not get lost. If you do not have another address, write "ICE Custody", and then the address of your detention facility.

In this section, fill out your name, date of birth, country of origin, and alien number. If you do not know your alien number, write "Unknown."

Under "Sincerely," sign the letter.

USCIS Vermont Service Center 75 Lower Welden St

St. Albans VT 05479-0001

To whom it may concern:

Re: U-Visa application

I am a pro se applicant for the U-Visa. Please find below the details of my case.

My full name:
My date of birth:
My alien number:
My country of origin:

Please find my application and supporting documents attached.

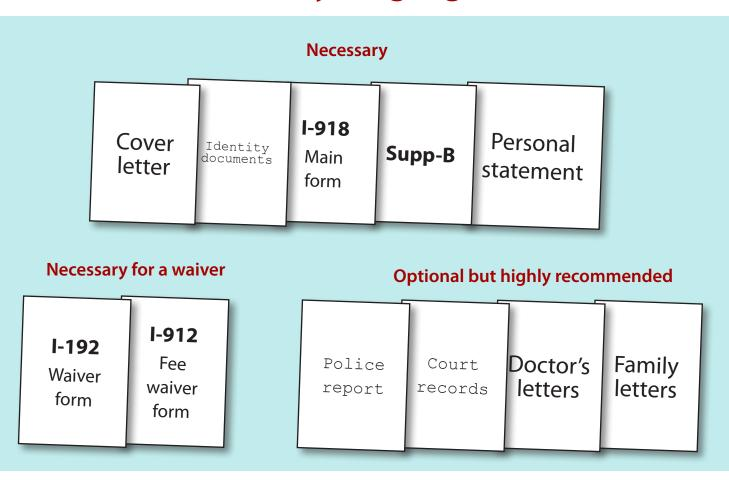
Thank you very much for your time and effort in considering my application. Please do not hesitate to contact me if you need more information as you consider my application.

Sincerely,

Obtain a copy of your identity document

You should include a copy of one of your identity documents with your U-Visa application. If you have a passport, you should include a copy of the biographic page of your passport (this is the page with your picture on it). If you do not have a valid passport, you must say specifically in your cover letter that you do not have a pasport and that you are unable to get one because you are currently detained. Other forms of ID might include your birth certificate, your drivers license, and your ID card. If you do not have an ID, you will be asked to submit one at a later date to immigration.

Gather everything together



Gather together all the documents you have, in the order we have shown above. Make sure you have everything. Check the Checklist on Page 6 of this Manual to confirm.

Now is a good time to read through your application one last time to ensure everything is correct. Look through Part II again, and see whether you have filled in all the forms correctly. Read your personal statement, and make sure that what you say matches what is in the rest of your application.

Once you are sure everything is finished, it is time to send your application.

Step Seven: Send your application

Once your application is complete, you must mail your application to the government to the address on the envelope below. The government agency that will decide whether to approve your application is called U.S. Citizenship and Immigration Services, the Vermont Service Center.

USCIS Vermont Service Center 75 Lower Welden St St. Albans VT 05479-0001

What to do when the government asks for your more information

Sometimes the government will want you to give them more information before they can make a decision on your application. If that happens, they will send you a letter called a *Request for Evidence*, or *RFE*. The government will tell you the deadline.

If you are in detention, though, you may not get the RFE until a long time after they send it, and you may not be able to send them the information by the date that they want. If that happens to you, do not lose hope. The government often considers information that they get later than the deadline if there was a good reason why you could not send the information earlier. Just send the information as soon as possible, and send a note with it that explains that you could not send it sooner because you are in detention.

Getting fingerprinted

One piece of information that the government will need from you is your fingerprints. Usually, they will send you a letter after they get your application in which they ask for your fingerprints. This letter also will tell you when and where you should go to get your fingerprints taken. If ICE agents come regularly to your detention center, you should show them the request for fingerprints and ask them to arrange transportation for you to have the fingerprints taken on that date. Do not worry if ICE agents do not come regularly, or if they will not come until after you need to have your fingerprints taken. If that happens, you can ask the sheriff's deputies or ICE official at your facility to put you in touch with someone who can arrange transportation for you to have your fingerprints taken.

If you miss your appointment or cannot get your fingerprints taken on the day that they assign to you, just get your fingerprints taken at the same place on a different day. Often, the government does not mind if you have to get your fingerprints taken on a different day.

If it is completely impossible to go and get your fingerprints taken, you can write a letter to the government to explain the situation and ask them to let you do paper fingerprints. Before you get to that point, though, you should try all of the suggestions above to get your fingerprints taken in the way that the government prefers.

Now you know everything that you need to know to decide whether you are eligible for a U-Visa, and to put your application together. We hope that these materials have been helpful to you as you try to find ways to stay in this country.

REMEMBER: The information contained in this U-Visa Manual is specifically for individuals in detention in Northern California who are representing themselves in filing their U-Visa applications. This Manual is intended as an informative and practical resource for *pro se* applicants (those without lawyers), and is not a substitute for legal advice from an experienced lawyer. Immigration law is complex and ever-changing and for these reasons, it is always best, if possible, to get advice on a particular case from a lawyer or victim advocate familiar with U-Visas.



APPENDIX 1 I-918 Supplement B Form

Department of Homeland Security U.S. Citizenship and Immigration Services

| START HERE - Please type or prin | ıt in black ink. | | For U | USCIS Use Only. |
|--|--|---|---------------------------------------|----------------------------------|
| Part 1. Victim information | i. | | Returned | Receipt |
| Family Name | Given Name | Middle Name | Date | |
| | | | D. | _ |
| Other Names Used (Include maiden n | ame/nickname) | | Date Resubmitted | - |
| | | | Resubilitied | |
| Date of Birth (mm/dd/yyyy) | Gender | | Date | |
| | [| Male Female | Date | _ |
| Part 2. Agency information | | | Reloc Sent | |
| Name of Certifying Agency | | | Date | |
| | | | Date | |
| Name of Certifying Official | Title and Division/Offic | e of Certifying Official | Date | |
| | | , , | Reloc Rec'd | |
| Name of Head of Certifying Agency | | | Date | |
| | | | | |
| Agency Address - Street Number and | l Name | Suite # | Date Remarks | |
| | | | Kemarks | |
| City Stat | e/Province | Zip/Postal Code | | |
| | | | | |
| Daytime Phone # (with area code and | Vor extension) Fax # (with | area code) | | |
| | | | | |
| A mon out Trimo | | | | |
| Agency Type Federal State | Local | | | |
| Case Status | | | | |
| On-going Completed | Other: | | | |
| | | | | |
| Certifying Agency Category Judge Law Enforcement | Prosecutor Other: | | | |
| Case Number | FBI # or SID # (if ap) | nliaghla) | | |
| Case Number | FBI # 01 31D # (tj up) | biicabie) | | |
| Management of the control of the con | MITERIA SE | | NO CONTRACTOR OF THE SERVICE SERVICES | |
| Part 3. Criminal acts. | | | | |
| 1. The applicant is a victim of crimin criminal offenses. (Check all that | | ar to violations of one of | the following F | ederal, State or local |
| Abduction | Female Genital Mutilation | Obstruction of Justic | ce S | Slave Trade |
| Abusive Sexual Contact | Hostage | Peonage | | Torture . |
| Blackmail | Incest | Perjury | _ 7 | Frafficking |
| Domestic Violence | Involuntary Servitude | Prostitution | J 🗌 | Unlawful Criminal Restraint |
| Extortion | Kidnapping | Rape | | Witness Tampering |
| False Imprisonment | Manslaughter | Sexual Assault | F | Related Crime(s) |
| Felonious Assault | Murder | Sexual Exploitation | | Other: (If more space needed, |
| Attempt to commit any of the named crimes | Conspiracy to commit any of the named crimes | Solicitation to commof the named crimes | nitany _E | attach seperate sheet of paper.) |

| P | art 3. Criminal acts. (Continued.) | namentalista (h. 1918) 1867 - Arian Alemania (h. 1918) | |
|-------|--|---|---------------------|
| 2. | Provide the date(s) on which the criminal activity occurred. Date (mm/dd/yyyy) Date (mm/dd/yyyy) Date (mm/dd/yyyy) | Date (mm/dd/y | עעע) |
| | | | |
| 3. | List the statutory citation(s) for the criminal activity being investigated or prosecuted, or that wa | ıs investigated or p | prosecuted. |
| | | | |
| 4. | Did the criminal activity occur in the United States, including Indian country and military install or the territories or possessions of the United States? | ations, Yes | ☐ No |
| | a. Did the criminal activity violate a Federal extraterritorial jurisdiction statute? | Yes | ☐ No |
| | b. If "Yes," provide the statutory citation providing the authority for extraterritorial jurisdiction | 1. | |
| | | | |
| | c. Where did the criminal activity occur? | | |
| | | | |
| 5. | Briefly describe the criminal activity being investigated and/or prosecuted and the involvement Attach copies of all relevant reports and findings. | of the individual r | named in Part 1. |
| | | | |
| | | | |
| | | | |
| 6. | Provide a description of any known or documented injury to the victim. Attach copies of all rele | evant reports and f | indings. |
| | · | | |
| | | | |
| | | | |
| | | | |
| | | | |
| 0/100 | | | gentrae Einpole Ein |
| | art 4: Helpfulness of the victim. | | |
| | e victim (or parent, guardian or next friend, if the victim is under the age of 16, incompetent or in | capacitated.): | _ |
| 1. | Possesses information concerning the criminal activity listed in Part 3. | Yes | □No |
| 2. | Has been, is being or is likely to be helpful in the investigation and/or prosecution of the criminal activity detailed above. (Attach an explanation briefly detailing the assistance the victim has provided.) | Yes | □ No |
| 3. | Has not been requested to provide further assistance in the investigation and/or prosecution. (Example: prosecution is barred by the statute of limitation.) (Attach an explanation.) | Yes | □ No |
| 4. | Has unreasonably refused to provide assistance in a criminal investigation and/or prosecution of the crime detailed above. (Attach an explanation.) | Yes | □No |

| | art 4. Helpfulness of the victim. | (Continued.) | ing A | | |
|-------------|---|------------------------|--------------------|--------------------------------|-----------------------|
| 5. | Other, please specify. | | | | |
| | | | | | |
| | | | | | |
| | | | | | |
| | | | | | |
| | | | | | |
| | | | | | |
| | | | | | |
| | | | | | |
| İ | | | | | |
| | | | | | |
| l | | | | | |
| Pa | art 5. Family members implicate | d in criminal acti | vity. | | |
| 1 | . Are any of the victim's family member | s believed to have bee | n involved in the | | |
| _ | which he or she is a victim? | | | | ′es ∐ No |
| 2 | 2. If "Yes," list relative(s) and criminal in | volvement. (Attach e | xtra reports or ex | ctra sheet(s) of paper if nece | ssary.) |
| | Full Name | Relationship | Involvemen | nt | |
| | | | | | |
| | | | | | |
| | | | | | |
| | | | | | |
| | | | | | |
| Pa | ort 6. Certification. | | | | |
| I an | n the head of the agency listed in Part 2 o | | | | |
| | ncy to issue U nonimmigrant status certifi alty of perjury, that the individual noted in | | | | |
| that | t the above information is true and correct above victim's ability to obtain a visa from | to the best of my know | wledge, and that | I have made, and will make | no promises regarding |
| cert | tify that if the victim unreasonably refuses | | | | |
| | she is a victim, I will notify USCIS. nature of Certifying Official Identified | in Part 2. | | Date (mm/dd/yyyy) | |
| ~1 <u>6</u> | ment of comping official identified | | | | |
| | | | | | |

APPENDIX 2 Supp-B Cover Letter

| | My address: |
|---|--|
| | Date: |
| To whom it may concern: | |
| Re: Supp-B for U- | -Visa application |
| I was the victim of a crime which your departre pro se. Please find below the details of my case | |
| My full name: | |
| My date of birth: | |
| The crime of which I was the victim: | |
| Where the crime took place: | |
| When the crime took place: | |
| How I was helpful to police: | |
| I respectfully ask you to complete and sign the have attached. If you are not the appropriate p accept my apologies and pass the form to the complete and pass the form to the complete and pass the form to the complete are the same accept my apologies. | person to complete the attached form, please |
| Thank you very much for your time and effort. | - |
| if you need more information as you consider | - |
| | Sincerely, |

Prepared based on *pro se* materials produced by the Immigrants' Rights Clinic of Stanford Law School on behalf of Centro Legal de la Raza in Oakland, California.

APPENDIX 3 I-918 U-Visa Application Form

I-918, Petition for U Nonimmigrant Status

| START HERE - Please type or print in | n black ink. | | For USC | IS Use Only. |
|---|-----------------------------|------------------|---------------------|------------------------------------|
| Part 1. Information about vo | | | Returned | Receipt |
| Part 1. Information about yo | u. (Person Juing inis petit | ion as a victim) | Date | |
| Family Name Gi | ven Name | Middle Name | | |
| | | | Date | |
| | | | Resubmitted | |
| Other Names Use (Include maiden name | /nickname) | | Date | |
| | | | | |
| Home Address - Street Number and Nar | ne | Apt. # | Date | |
| | | | Reloc Sent | |
| | | | Date | |
| City State/P | rovince | Zip/Postal Code | | |
| | | | Date Reloc Rec'd | |
| Safe Mailing Address (if other than abo | ve) - Street Number and | i Name Apt. # | - Keloc Rec a | |
| | | | Date | |
| | | | | |
| C/O (in care of): | | | Date | |
| | | | U.S. Embassy/Co | nsulate: |
| City State/Pr | ovince | Zip/Postal Code | Validity Dates | |
| State/17 | Ovince | | From: | |
| | | | 」 | |
| | | Iail Address | Remarks | |
| (with area code) (with area | code) (opt | ional) | _ | |
| | | | | |
| A # (if any) U.S. Socia | I Security # (if any) | Gender | | |
| | | Male Fema | le - | |
| | | | Conditional Appr | oval |
| Marital Status | | • | Stamp #: | Date |
| Single Married Di | vorced Widowe | d | Action Block | |
| Date of Birth (mm/dd/yyyy) Country of | 'Rirth | | | |
| Country of | Diffii | | ¬ | |
| | | | <u> </u> | |
| Country of Citizenship | Passport # | | _ [| |
| | | | 11. | |
| Place of Issuance | Date of Issue (mm/c | dd/www) | | |
| | | | | |
| DI CI IDI | | | _ I | mpleted by resentative, if any. |
| Place of Last Entry | Date of Last Entry | (mm/dd/yyyy) | 1 | -28 is attached to |
| | | | represent the a | |
| I-94 # (Arrival/Departure Document) | Current Immigratio | n Status | ATTY State License | # |
| | | | | |
| | | | J <u>L</u> | |



| Part 2. Additional information. | | | |
|--|---|---|---|
| Answers to the questions below require explanations claims that you are a victim of criminal activity listed also attach a personal narrative statement describing to derivative status for a qualifying family member(s) the original petition is not required to be submitted w | l in the Immigration and Nationality the criminal activity of which you we subsequent to your (the principal pe | Act (INA), section 101ere the victim. If you as | (a)(15)(U). You must re only petitioning for |
| Attach additional sheets of paper as needed. Write you and indicate the number of the item that refers to you information you provided (example: Part 2, Z). | | | - |
| Check either "Yes" or "No" as appropriate to each | ch of the following questions. | | |
| 1. I am a victim of criminal activity listed in the INA | at section 101(a)(15)(U). | Yes | s No |
| I have suffered substantial physical or mental abus criminal activity. | se as a result of having been a victim | of this Yes | s No |
| 3. I possess information concerning the criminal acti | vity of which I was a victim. | ☐ Yes | s No |
| 4. I am submitting a certification from a certifying of B, U Nonimmigrant Status Certification. | Yes | s No | |
| 5. The crime of which I am a victim occurred in the country and military installations) or violated the l | Yes | s No | |
| 6. I am under the age of 16 years. | | ☐ Yes | s No |
| 7. I want an Employment Authorization Document. | | Yes | s No |
| 8. Have you ever been in immigration proceedings? | | Yes | s No |
| If "Yes," what type of proceedings? (Check all the Check a | Deportation Date Re | ecission Date | Judicial Date (mm/dd/yyyy) |
| | | | |
| 9. List each date, place of entry and status under whi this petition. | ch you entered the United States duri | ng the five years prece | ding the filing of |
| Date of Entry (mm/dd/yyyy) | Place of Entry | Status a | t Entry |
| | | | |
| | | | |
| | | | |



| Part 2. Additional informat | ion. (Continued.) | | | |
|---|---|---|--|-------------|
| 10. If you are outside the United Stat | | or inspection facility you want no | otified if this petition is: | approved. |
| Type of Office (Check one): | - - | e-flight inspection Port of E | • | Appro . va. |
| Office Address (City) | | U.S. State or Foreign Cour | • | |
| | *************************************** | | · | - |
| Safe Foreign Address Where Yo | u Want Notification Sent - | Street Number and Name | | Apt. # |
| | | | ~! · · · · | |
| City | State/Province | Country | Zip/Posta | 11 Code |
| L | | | | |
| Part 3. Processing informat | ion. | | | |
| questions, if applicable, even if your or attorney, told you that you no long nonimmigrant status.) | | | | |
| 1. Have you EVER: | | . 10 | | |
| a. Committed a crime or offense | • | | ∐ Yes | ∐ No |
| b. Been arrested, cited or detaine INS and military officers) for | | officer (including DHS, former | Yes | No |
| c. Been charged with committing | gany crime or offense? | | Yes | □No |
| d. Been convicted of a crime or opardoned)? | offense (even if violation w | as subsequently expunged or | Yes | □No |
| e. Been placed in an alternative s deferred prosecution, withheld | | | n, Yes | □No |
| f. Received a suspended sentence | e, been placed on probation | or been paroled? | Yes | No |
| g. Been in jail or prison? | | | Yes | ☐ No |
| h. Been the beneficiary of a pard similar action? | on, amnesty, rehabilitation, | or other act of clemency or | Yes | □No |
| i. Exercised diplomatic immunity | to avoid prosecution for a | criminal offense in the United St | ates? Yes | ☐ No |
| If you answered "Yes" to any of t sheet of paper to give the same in | | ete the following table. If you ne | ed more space, use a sep | parate |
| Why were you arrested, cited, detained or charged? | Date of arrest, citation, detention, charge. (mm/dd/yyyy) | Where were you arrested, cited, detained or charged? (City, State, Country) | Outcome or dispo (e.g., no charges filed dismissed, jail, probat | charges |
| | | | | |
| | | 1 | 1 | |



| _ | | | |
|----|---|---------------|--------|
| P | art 3. Processing information. (Continued.) | | |
| | Have you ever received public assistance in the United States from any source, including the U.S. government or any State, county, city or other municipality (other than emergency medical treatment), or are you likely to receive public assistance in the future? | Yes | ∏ No |
| 3. | Have you: | | |
| | a. Engaged in prostitution or procurement of prostitution or do you intend to engage in prostitution or procurement of prostitution? | Yes | □ No |
| | b. Ever engaged in any unlawful commercialized vice, including, but not limited to illegal gambling? | Yes | ☐ No |
| | c. Ever knowingly encouraged, induced, assisted, abetted or aided any alien to try to enter the United States illegally? | Yes | □ No |
| | d. Ever illicitly trafficked in any controlled substance, or knowingly assisted, abetted or colluded in the illicit trafficking of any controlled substance? | Yes | ☐ No |
| | Have you ever committed, planned or prepared, participated in, threatened to, attempted to, or conspired information for, solicited funds for any of the following: | to commit, ga | thered |
| | a. Highjacking or sabotage of any conveyance (including an aircraft, vessel, or vehicle? | Yes | ☐ No |
| | b. Seizing or detaining, and threatening to kill, injure, or continue to detain, another individual in order to compel a third person (including a governmental organization) to do or abstain from doing any act as an explicit or implicit condition for the release of the individual seized or detained? | Yes | □No |
| | c. Assassination? | Yes | ☐ No |
| | d. The use of any firearm with intent to endanger, directly or indirectly, the safety of one or more individual or to cause substantial damage to property? | Yes | □No |
| | e. The use of any biological agent, chemical agent, or nuclear weapon or device, or explosive, or other weapon or dangerous device, with intent to endanger, directly or indirectly, the safety of one or more individuals or to cause substantial damage to property? | Yes | □No |
| | Have you ever been a member of, solicited money or members for, provided support for, attended militar section 2339D(c)(1) of title 18, United States Code) by or on behalf of, or been associated with an organi | | |
| | a. Designated as a terrorist organization under section 219 of the Immigration and Nationality Act? | Yes | ☐ No |
| | b. Any other group of two or more individuals, whether organized or not, which has engaged in or has a subgroup which has engaged in: | Yes | ☐ No |
| | c. Highjacking or sabotage of any conveyance (including an aircraft, vessel, or vehicle? | Yes | ☐ No |
| | d. Seizing or detaining, and threatening to kill, injure, or continue to detain, another individual in order to compel a third person (including a governmental organization) to do or abstain from doing any act as an explicit or implicit condition for the release of the individual seized or | Yes | □ No |
| | detained? e. Assassination? | Yes | ☐ No |
| | f. The use of any firearm with intent to endanger, directly or indirectly, the safety of one or more individual or to cause substantial damage to property? | Yes | ☐ No |



| Pa | rt 3. Processing information. (Continued.) | | |
|-------------|--|----------|------|
| ş | The use of any biological agent, chemical agent, or nuclear weapon or device, or explosive, or other weapon or dangerous device, with intent to endanger, directly or indirectly, the safety of one or more individuals or to cause substantial damage to property? | Yes | □No |
| ł | Soliciting money or members or otherwise providing material support to a terrorist organization? | Yes | ☐ No |
| 6. E | Oo you intend to engage in the United States in: | | |
| e | a. Espionage? | Yes | ☐ No |
| ł | Any unlawful activity, or any activity the purpose of which is in opposition to, or the control or overthrow of the government of the United States? | Yes | ☐ No |
| C | s. Solely, principally, or incidentally in any activity related to espionage or sabotage or to violate any law involving the export of goods, technology, or sensitive information? | Yes | ☐ No |
| | lave you ever been or do you continue to be a member of the Communist or other totalitarian arty, except when membership was involuntary? | Yes | ☐ No |
| N N p | Have you, during the period of March 23, 1933 to May 8, 1945, in association with either the lazi Government of Germany or any organization or government associated or allied with the lazi Government of Germany, ever ordered, incited, assisted or otherwise participated in the ersecution of any person because of race, religion, nationality, membership in a particular ocial group or political opinion? | Yes | ∏No |
| 9. H | lave you EVER ordered, committed, assisted, helped with, or otherwise participated in any act that ir | ıvolved: | |
| a | . Torture or genocide? | Yes | ☐ No |
| k | o. Killing, beating, or injuring any person? | Yes | ☐ No |
| C | . Displacing or moving any persons from their residence by force, threat of force, compulsion, or duress? | Yes | ☐ No |
| ć | 1. Engaging in any kind of sexual contact or relations with any person who was being subjected to force, threat of force, compulsion, or duress? | Yes | ☐ No |
| e | Limiting or denying any person's ability to exercise religious beliefs? | Yes | ☐ No |
| f | The persecution of any person because of race, religion, national origin, membership in a particular social group, or political opinion? | Yes | ☐ No |
| | If you answer "Yes," please describe the circumstances on a separate sheet(s) of paper. | | |
| I | Have you EVER advocated that another person commit any of the acts described in the preceding question, urged, or encouraged another person, to commit such acts? (If you answer 'Yes," describe the circumstances on a separate sheet(s) of paper.) | Yes | ☐ No |



| Part 3. Processing information. (Continued.) | grin stakalar is was river | |
|--|----------------------------|------|
| 11. Have you EVER been present or nearby when any person was: | | |
| a. Intentionally killed, tortured, beaten, or injured? | Yes | □No |
| b. Displaced or moved from his or her residence by force, compulsion or duress? | Yes | □No |
| c. In any way compelled or forced to engage in any kind of sexual contact or relations? | Yes | □No |
| If you answer "Yes," please describe the circumstances on a separate sheet(s) of paper. | | |
| 12. Have you (or has any member of your family) EVER served in, been a member of, or been involved in | any way with: | |
| a. Any military unit, paramilitary unit, police unit, self-defense unit, vigilante unit, rebel group, guerrilla group, or insurgent organization? | Yes | No |
| b. Any prison, jail, prison camp, detention camp, labor camp, or any other situation that involved guarding prisoners? | Yes | ☐ No |
| c. Any group, unit, or organization of any kind in which you or other persons possessed, transported, or used any type of weapon? | Yes | No |
| If you answer "Yes," please describe the circumstances on a separate sheet(s) of paper. | | |
| 13. Have your EVER received any type of military, paramilitary or weapons training? (If you answer "Yes," please describe the circumstances on a separate sheet(s) of paper.) | Yes | □ No |
| 14. a. Are removal, exclusion, rescission or deportation proceedings pending against you? | Yes | □No |
| b. Have removal, exclusion, rescission or deportation proceedings EVER been initiated against you? | Yes | □No |
| c. Have you EVER been removed, excluded or deported from the United States? | Yes | □No |
| d. Have you EVER been ordered to be removed, excluded or deported from the United States? | Yes | No |
| e. Have you EVER been denied a visa or denied admission to the United States? (If a visa was denied, explain why on a separate sheet of paper.) | Yes | _ No |
| f. Have you EVER been granted voluntary departure by an immigration officer or an immigration judge and failed to depart within the allotted time? | Yes | □ No |
| 15. Are you under a final order or civil penalty for violating section 274C (producing and/or using false documentation to unlawfully satisfy a requirement of the Immigration and Nationality Act)? | Yes | □No |
| 16. Have you ever, by fraud or willful misrepresentation of a material fact, sought to procure, or procured, a visa or other documentation, for entry into the United States or any immigration benefit? | Yes | ☐ No |
| 17. Have you ever left the United States to avoid being drafted into the U.S. Armed Forces? | Yes | ☐ No |



| | | | | | • | |
|-----|--|---------------------------|---------------------------|----------------------|---|------|
| Pa | art 3. Processing infor | mation. (Cont | inued.) | | ordin 2 (ki se nëjarë 1942) Santa (ki se në 1942) Es | |
| | Have you ever been a J noni residence requirement and n | | | | Yes | □No |
| 19. | Have you ever detained, reta United States citizenship, ou | Yes | □No | | | |
| 20. | 20. Do you plan to practice polygamy in the United States? | | | | | □No |
| 21. | Have you entered the United | d States as a stowaway? | | | Yes | ☐ No |
| 22. | a. Do you have a communic | cable disease of public h | ealth significance? | | Yes | □No |
| | b. Do you have or have you behavior that is likely to threat to the property, sa | recur) associated with t | he disorder which has pos | | Yes | □No |
| | c. Are you now or have you | ı been a drug abuser or d | lrug addict? | | Yes | ☐ No |
| Pa | ort 4. Information abo | out spouse and/or c | hildren. | | | |
| 1 | Chausa | | | | | |
| 1. | Spouse Family Name | Given : | Name | Middle Name | | |
| | | | | | | |
| | Date of Birth (mm/dd/yyyy) | Country of Birth | Relationship | Current Locat | ion | |
| | · | | | | | · |
| 2. | Children | | | | | |
| | Family Name | Given | Name | Middle Name | | |
| | | | | | | |
| | Date of Birth (mm/dd/yyyy) | Country of Birth | Relationship | Current Locat | ion | |
| | | | | | | |
| | Family Name | Given | Name | Middle Name | | |
| | | | | | | |
| | Date of Birth (mm/dd/yyyy) | Country of Birth | Relationship | Current Local | ion | • |
| | | | | | · | |
| | | Museus en ess in | s needed attach additiona | I about (a) of names | | |



| | | - | |
|--|---------------------------------|---------------------------|--|
| Part 5: Filing on behalf of family m | embers. | | |
| I am now petitioning for one or more qualifying Form I-918, Supplement A and Supplement B, fo | | | Yes No |
| Part 6. Attestation, release and signa part.) | ture. (Read information on pena | lities in the instruction | as before completing this |
| I certify, under penalty of perjury under the laws true and correct. I certify also that I have not with | | | |
| Signature | | Date (mm/dd/yyyy | v) |
| | | | |
| NOTE: If you do not completely fill out this for eligible for the benefit sought and this petition w | - | nents listed in the instr | ructions, you may not be found |
| Part 7. Signature of person preparing | g form, if other than above | . (Sign below.) | 10.3 S 10 |
| I declare that I prepared this petition at the reque I have not knowingly withheld any material info | | | n of which I have knowledge. |
| Attorney or Representative: In the event of a l | Request for Evidence, may USCIS | contact you by Fax of | r E-Mail? Yes No |
| Preparer's Signature | | Date (mm/dd/yyy | y) |
| | | | |
| Preparer's Printed Name | Preparer's Firm Name (| if applicable) | |
| | | | |
| Preparer's Address | | | |
| | | | |
| Daytime Phone Number (with area code) Fax | Number (if any) | E-Mail Addı | ress (if any) |
| () |) | | |



APPENDIX 4 I-192 Waiver Form

OMB No. 1615-0017; Expires 01/31/12

I-192, Application for Advance Permission to Enter as Nonimmigrant [Pursuant to Section 212(d)(3)(A)(ii) of the INA]

Department of Homeland Security U.S. Citizenship and Immigration Services

| (Read instructions to the Type or Print in Black In | e form.) nk | Fee Stamp | | |
|--|------------------------------------|--------------------------|-------------------|---|
| | | | | |
| I hereby apply to the Secretary of Homeland | l Sagurity for normission to a | | File No. A- | ander the provisions of |
| section 212(d)(3)(A)(ii) of the Immigration | and Nationality Act (INA). | nter the Office State | s temporarny t | - |
| 1. Full Name | | | | 2. Date of Birth (mm/dd/yyyy) |
| 3. Place of Birth (City-Town, State/Province, Co | untry) | | 4. Present Citize | nship/Nationality |
| 5. Present Address, Telephone Number, and E-N | fail address | <u>I</u> . | | |
| 6. All addresses at which I have resided during the | he past 5 years (Use a separate s | sheet of paper, if neces | sary.) | · · · · · · · · · · · · · · · · · · · |
| | | | | |
| 7. Desired Port of Entry into the United States | | 8. | Means of Trans | portation |
| 9. Proposed Date of Entry | 10. Approximate Length of St | ay in the United State | 3 | |
| 11. My purpose for entering the United States is: | (Expuin juny) | | | *************************************** |
| 12. I believe that I may be inadmissible to the U | nited States for the following rea | ason(s) and no others: | | |
| 13. have have not previously filed an | application for advance permiss | ion to enter as a nonin | nmigrant | - |
| on, | , at | | | • |
| If you are an applicant for T and U nonim | nmigrant status, you do not | need to answer qu | estions 14 thro | ough 17. |
| 14. Have you ever been in the United States for a | period of 6 months or more? If | yes, when, for how lor | g, and in what ir | nmigration status? |
| | | | • | |
| | | | | |
| | | | | |
| | | | | |



| 15. | Have you ever filed an application or petition for immigration be behalf? If yes, list the applications and/or petitions, the filing local example: denied, approved, pending). | enefits with the U.S ations, and describe | . Government, or has the outcome of each | one ever been filed o application/petition | on your (for |
|------------|--|---|---|---|------------------------|
| | · | | | | |
| L | | | | , | |
| 16. | Have you ever been denied or refused an immigration benefit by (including but not limited to visas)? Describe in detail. | the U.S. Governme | ent, or had a benefit re | evoked or terminated | l |
| | | | | | |
| | | | | | |
| | | | | | |
| | | | | | |
| 17. | Have you ever, in or outside the United States, been arrested, cite law or ordinance, excluding minor traffic violations? Describe in an issue. | ed, charged, indicte a detail. Include all | d, fined, or imprisons offenses where impai | ed for breaking or vic ired driving may have | plating any |
| | | | | | |
| | | | · | | |
| | | | | | |
| | | | | | |
| 18. | . Applicant's Signature and Certification | | | | · |
| | I understand that the information herein contained may be used in other judicial proceeding) hereafter instituted against me. | n any proceedings | (including civil, crim | inal, immigration, or | any |
| | I certify that the statements above and all attachments hereto are | true and correct to f | the best of my knowle | edge and belief. | |
| | (Signature of Applicant) | <u>_</u> | ******* | (Date) | |
| | Signature of the Applicant/Signature of Gu | rdian or Family | Member (if Applica | • , | · |
| I d all | Preparer's Signature and Certification declare that this document was prepared by me at the request of the linformation of which I have knowledge and/or was provided to rais form. I have not knowledgy withheld any information. | he applicant or quali | ified relative/legal gu | ardian of the applicar | nt, and it is based on |
| • | (Signature) | | (Address) | | (Date) |
| | | RECEIVED | TRANS. IN | RET'D TRANS. OUT | COMPLETED |
| | ŀ | | | | |



APPENDIX 5 I-912 Fee Waiver Form

| Before you t | fill out this form, please read the | instructions. | | | FOR USCIS USE ONLY |
|--------------------------|---|-------------------------|---------------------------------|--------------|--|
| Section 1 | Informetion About You | | | | Application Receipted At (check only one box): |
| Line 1. a. Line 1. b. | Family Name (Last Name) Given Name (First Name) | | | | USCIS Field Office Fee Waiver Approved Date: |
| Line 1. c. | Middle Initial | | | | Fee Waiver Denied Date: |
| Line 2. | Alien Registration Number (A-Number) (numbers only) | A | | | USCIS Service Center Fee Waiver Approved |
| Line 3. | U.S. Social Security Number (SSN) (9 numbers only) | | | : | Date: Fee Waiver Denied |
| Line 4. | Date of Birth | | | | Date: |
| Line 5. | Marital Status Never M | // Aarried Separated | (mm/dd/yyyy) Married Divorced | Marriage Ann | ulled |
| Line 6. | Applications and Petitions (Enter the form number(s) of the application(s) and/or petition(s) for which you | - | ervices fees, where a | | uded in the fee waiver request. |
| | are requesting a fee waiver. | | | | |

Section 2. Additional Information of Dependent(s) are Included in This Request

Line 7. Complete the Table below if applicable. (If you need more space, attach a separate sheet of paper.)

| Name (First, MI, Last) | A-Number (If applicable) | SSN (If applicable) | Date of Birth (mm/dd/yyyy) | Relationship to You |
|------------------------|-----------------------------|------------------------|----------------------------|------------------------|
| | A- | | | |

| Line 8. a. Line 8. b. Line 8. c. Section 4. Wes | Is for Your Request (Check ma) I am or a relevant member of m (complete Sections 4 and 7) My household income is at or b I have a financial hardship. (con | y household is currently reco elow 150% of the Federal Po mplete Sections 5, 6 and 7) | eiving a means-tested b | penefit. |
|---|---|---|-----------------------------|--|
| Line 9. | Complete the Table Below (If you ne | ed more space, attach a sepo | arate sheet of paper.) | |
| - | Name of Person Receiving the Benefit | Name of Agency Awarding Benefit | Date Benefit Was Awarded | Is This Benefit Being Received Now? |
| | | | | Yes No |
| · | | | | Yes No |
| | | | | Yes No |
| | | | | Yes No |
| Section 5, Hou | sehold Income (Provide evillaro) | eofsmontilly interme or othe | arsuppodė) | |
| Line 10. | How many dependents (for tax purp | poses) live with you? | (round t | o the nearest dollar) |
| Line 11. | Average monthly wage income from | n household members | | |
| Line 12. | Other money received each month support, unemployment, etc.) | (child support, spousal | | |
| | Total (USCIS will compare this ar Poverty Guidelines) | nount to Federal | | , |

| Seaton 6. I | ពីវានពាចនៃរៀមស្រាស់នៅព្រុ | | | | | |
|-------------|---|--|--|--|--|--|
| Line 13. | Describe your particular situation. Be sure to include how this situation has caused you to incur costs (and what the costs were) or loss of income that you have experienced (and what that loss was). (If you need more space, attach a separate sheet of paper.) | | | | | |
| | | | | | | |
| | | | | | | |
| | | | | | | |
| | | | | | | |
| | | | | | | |
| | If you are currently unemployed, you must complete Lines 14 a | nd 15. | | | | |
| Line 14. | Date that you became unemployed | | | | | |
| Line 15. | Amount of unemployment compensation (monthly) that you are rec | eiving (enter dollars) | | | | |
| Line 16. | List your assets and the value of your assets. (If you need more space | ce, attach a separate sheet of paper.) | | | | |
| | Type of Asset | Value (enter dollars) | | | | |
| | | | | | | |
| | | | | | | |
| | | | | | | |
| | | | | | | |
| | | | | | | |
| | TOTAL Value of Assets | | | | | |

Section 6. Financial Hardship (Conta)

List your average monthly costs, and provide evidence of monthly payments where possible. (If you need more space, attach a separate sheet of paper.)

Line 17.

| Type of Cost | Value (Enter Dollars) | Type of Cost | Value (Enter Dollars) |
|------------------|-----------------------|---------------------|-----------------------|
| Rent | | Insurance | |
| Mortgage | | Loan Payment | |
| Food | | Commuting Costs | |
| Utilities | | Medical | |
| Child/Elder care | | School | |
| | | TOTAL Monthly Costs | |

Section 7: Your Signature and Authorization

Do not sign your Form I-912 until it is complete and you are ready to file.

I take full responsibility for the accuracy of all the information provided, including all supporting documentation. I authorize the release of any information, including the release of my Federal tax returns, that USCIS needs to determine my eligibility.

Each person applying for a fee waiver request must sign Form I-912. This includes individuals identified in Sections 1 and 2 if 14 years of age or older. (If you need more space, attach a separate sheet of paper.)

| Line 18. | Your Signature | Date | |
|----------|----------------------|------|--|
| | Additional Signature | Date | |

APPENDIX 6

Blank paper for personal statement

| PERSONAL STATEMENT OF _ | |
|-------------------------|------------------|
| IN SUPPORT OF U- | VISA APPLICATION |

APPENDIX 7 Sample records request letter

| Date: |
|---|
| Address: |
| RE: Request for Copy of Criminal Records for: |
| Dear Sir or Madam: |
| I was a victim of a crime and am writing to request a complete copy of the criminal file related to the crime committed against me. In support of this request, please find the following case information: |
| 1. Defendant's Name: 2. Victim's Name [my full name]: 3. Case Number: 4. Timeframe: |
| Please send me a copy of the police report and any other records for this case. |
| Please send the documents to the following address: |
| |
| I appreciate your prompt attention to this matter. |
| Thank you, |
| |
| |

APPENDIX 8

Sample U-Visa application cover letter

| 75 Lower Welden St | |
|--|-----------------------------|
| St. Albans | |
| VT 05479-0001 | Date: |
| To whom it may concern: | |
| Re: U-Visa applic | cation |
| I am a pro se applicant for the U-Visa. Please find bel | low the details of my case. |
| My full name: | |
| My date of birth: | |
| My alien number: | |
| My country of origin: | |
| Please find my application and supporting documen | its attached. |
| Thank you very much for your time and effort in co hesitate to contact me if you need more information | 9 |
| | |
| C | 2: a a constan |
| | Sincerely, |